

# ENERGY, CLIMATE CHANGE AND GLOBAL FOOD SECURITY

Proceedings of a symposium arranged by the Danish National Group, Pugwash Conferences on Science and World Affairs; Center for Philosophy of Nature and Science Studies, University of Copenhagen; Swedish and Danish Branches, International Physicians Against Nuclear War; Mandela Center; SGI Denmark; Danish Peace Academy; International Network of Engineers and Scientists for Global Responsibility and the Danish Institute for International Studies

# Summary

On Friday, December 4, just before the start of the United Nations Climate Summit in Copenhagen, SGI Denmark, the Danish National Pugwash Group and several other NGO's organized a symposium focusing on the severe food security problems that the world is likely to experience partway through the 21st century because of rising energy prices, growing populations and climate change.

The delegates assembling in Copenhagen are concerned with many problems, but of these, the threat of a global food crisis is one of the most worrying. At present a child dies from starvation every six seconds - five million children die from hunger every year. Over a billion people in today's world are chronically undernourished. There is a threat that unless prompt and well-informed action is taken by the international community, the tragic loss of life that is already being experienced will increase to unimaginable proportions.

As glaciers melt in the Himalayas, threatening the summer water supplies of India and China; as ocean levels rise, drowning the fertile rice-growing river deltas of Asia; as aridity begins to decrease the harvests of Africa, North America and Europe; as populations grow; as aquifers are overdrawn; as cropland is lost to desertification and urban growth; and as energy prices increase, the billion people who now are undernourished but still survive, might not survive. They might become the victims of a famine whose proportions could exceed anything that the world has previously experienced. The symposium discussed the steps that are necessary to avert such a tragedy.

The meeting was chaired by Mr. Jan Mller, President of SGI Denmark. Participants were welcomed by Dr. John Scales Avery, Chairman of the Danish Pugwash Group. The lecturers were: 1) Janet Larsen, who is Director of Research at Lester Brown's Earth Policy Institute; 2) Professor Mario Giampietro from the University of Barcelona, who is known for his studies of the large energy inputs to modern agriculture; 3) Professor Emeritus Klaus Illum of Ålborg University, who has for many years written eloquently about energy-related problems; 4) Professor Jürgen Scheffran of the University of Hamburg, who is an expert on the social consequences of a severe food crisis;

and 5) Senior Scientist Steven Starr of the University of Missouri, who spoke about the severe impact on global agriculture of even a limited nuclear war.

The speakers concluded that the threat of severe future food shortages can only be avoided by prompt and well-informed policy changes. These include

- stabilization of populations
- stabilization of climate
- stabilization of aquafers
- conservation of soils
- protection of cropland
- restriction of the use of grain for motor fuels
- investment in agriculture and agricultural research
- establisment of a global food bank

Janet Larsen pointed out that individuals can help in three areas of life: 1) In the home - energy-saving light bulbs, insulation; 2) Transportation - bicycles, public transport; 3) Personal diet - less meat. Individuals can also become more politically active and demand that their politicians address the problems.

For a detailed discussion of these issues, Janet Larsen recommended Lester Brown's recent book, "Plan B, 4.0", which may be downloaded free of charge from the website of the Earth Policy Institute. John Avery's book "Crisis 21; Civilization's Crisis in the 21st Century" deals with many of the problems discussed at the symposium, and it may be downloaded free of charge from www.fredsakademiet.dk/library/crises.pdf, or obtained as a paperback from www.lulu.com/john189. Prof. Mario Giampietro's books dealing with energy and agriculture are available from Barnes and Noble, and many of his papers can be found on the Internet. Details relating to Steven Starr's lecture can be found on www.nucleardarkness.org.





# Plan B for Stabilizing Climate and Ensuring Food Security

Janet Larsen, Director of Research, Earth Policy Institute, Washington, DC, USA

Based on Earth Policy Institute research, much of it in *Plan B 4.0: Mobilizing to Save Civilization* (New York: W.W. Norton & Company, 2009) by Lester R. Brown, as presented by Janet Larsen at the Symposium on Energy, Climate Change and Global Food Security held at the Ørsted Institute, University of Copenhagen, Denmark, 4 December 2009. For references, data sets, and other information from Earth Policy Institute, please visit <a href="www.earthpolicy.org">www.earthpolicy.org</a>.

People around the world have a variety of reasons to be concerned about climate change. For small, low-lying nations the principal threat is sea level rise. Increasing wildfires and heat waves are what preoccupy people in Australia and the Mediterranean countries. For Eastern Asia and the Caribbean, the stronger storms that accompany higher temperatures pose an obvious risk. Climate change is about all these things and much more, but in a fundamental sense, a changing climate threatens food security for us all. In a globalized food economy, where food prices are largely determined by the basic relationship between supply and demand, a production shortfall in any one region can raise food prices, and thus hunger, everywhere.

Agriculture has existed for some 11,000 years, during a period of remarkable climate stability. Yet since the Industrial Revolution, humans have been burning fossil fuels and destroying forests at increasing rates, emitting heat-trapping gases to the atmosphere that in recent decade have begun to raise global temperatures. Without a sharp reduction in greenhouse gas emissions, we will enter a new climate regime outside the bounds in which civilization has developed. Whether the world's harvests can sustain the threats posed by rising temperatures, heat waves, melting glaciers, and higher seas remains to be seen.

# The Food Security Backdrop

The world is in a precarious situation on the food front, even before we experience the most dangerous impacts of climate change. This was illustrated dramatically by the food price spike from late 2006 to 2008. Staple food prices climbed in short order to record highs, provoking unrest in dozens of countries around the world. It started in Mexico in 2007, with the infamous "tortilla riots." Later in Indonesia, over 10,000 people took to the streets to protest rising prices of tempeh, the soybean-based food staple. In Thailand, farmers were forced to guard their ripening rice fields at night with shotguns lest someone come to steal their harvest out from under them. In Egypt soldiers were conscripted to bake bread, which was then sold at highly subsidized prices. Fights would sometimes break out as people waited in the snaking bread

lines. In Haiti, unrest over soaring food prices contributed to the toppling of the government. Around the world, families, many of whom now live in cities, became trapped between low incomes and the fast-rising food prices.



Figures 1 & 2. The rise in world grain prices.

Governments responded to the sharp rise in food prices in several ways. First, in attempts to keep domestic food prices down, some key exporters like Argentina, Russia, and Vietnam imposed

grain export restrictions. Second, some countries tried to secure bilateral agreements to import food for their people. Following this route, the Philippines signed an agreement to buy 1.5 million tons of rice from Vietnam each year for the next three years. Other such agreements included Egypt approaching Russia for wheat imports, and Yemen looking for the same from Australia. Yet in a sellers' market, supplies could not be assured.

The third type of response is entirely new. In the last few years, a growing list of countries has bought or leased land in other countries to farm staple foods for shipment back home. One of the early "farming abroad" negotiations came when Libya approached the Ukraine for 100,000 hectares to farm wheat. South Korean company Daewoo made headlines when the political furor sparked by its attempt to secure 1 million hectares in Madagascar helped bring a change of government, which then led to the cancellation of the agreement.

Similar protests erupted when farmers in the Philippines found out that their government was communicating with China about leasing an area equal to 10 percent of Filipino riceland. This negotiation was also called off, but many more are proceeding. China has acquired land or plans to do so in a number of countries, including Australia, Brazil, Kazakhstan, Mozambique, Myanmar, and Zambia. One of the largest "farming abroad" agreements has been Chinese firm ZTE International securing rights for 2.8 million hectares in the Democratic Republic of Congo, which it plans to use for growing oil palm that can be used as cooking oil or as a biofuel.

Other governments working out deals in multiple countries include South Korea, which is leasing land for wheat in the Sudan, the largest World Food Programme recipient. Saudi Arabia is farming in a number of countries, including Ethiopia, another food aid beneficiary. There is no question that these host countries need investment and capital, but it is unclear whether any of these agreements will bring them overall benefits, particularly those that are already struggling to feed their own people.

# **Long Term Trends Put Pressure on Farmers to Feed a Growing Population**

The world has seen food prices rise sharply in the past, but almost always because of weather-related crop failures. We only had to wait until the next harvest for prices to return to "normal" levels. What made this most recent food price spike unique was that it was not the product of a temporary harvest shortfall, like a failure in the Indian monsoon. Instead it was the culmination of trends that are making it more difficult to increase the supply of food, paired with those that are raising demand. It took the greatest economic crisis since the Great Depression to bring down food prices from their record highs, but prices still remain well-above their long term averages.

On the supply side, the world has very little unused arable land and very few yield-raising techniques that have not already been employed. The grain crop gets larger almost every year, but the yield gains have been shrinking. Overplowing, overgrazing, and deforestation have eroded soils. In many places, underground aquifers that supply irrigation water have been overpumped, causing wells to go dry and leaving little prospect for expanding irrigation.

On the demand side, each year there are 79 million more people at the global dinner table. Some 3 billion people around the world desire to move up the food chain and eat more grain-intensive livestock products, like meat, milk, and eggs.

Traditionally human demand on the land was for food, feed (for animals), and fiber. The most-recent driver of demand is a fourth "f": fuel. In a misguided attempt to reduce dependence on foreign oil, Americans now have some 200 ethanol distilleries around the country converting food into fuel. Prior to the big ethanol push in the United States, which took full force shortly after gasoline prices spiked in the wake of Hurricane Katrina in late 2005, the annual growth in world grain demand was about 20 million tons. Ethanol doubled that additional annual demand to close to 40 million tons. In 2009 over 100 million tons of U.S. grain, more than a quarter of the total crop, was turned into to fuel for cars.

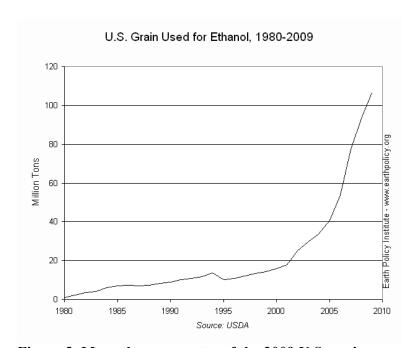


Figure 3. More than a quarter of the 2009 U.S. grain crop was fed to cars.

From an agricultural perspective, the automotive appetite is insatiable. Even if the United States were to take its entire grain crop and turn it into ethanol, the country would satisfy at most 18 percent of its gasoline demand. The grain required to fill an SUV tank with ethanol just one time is enough to feed a person for an entire year. The grain used for ethanol production in the United States in 2009 could feed 330 million people for a year at average world consumption levels. In the competition for food between cars and people, the wealthier owners of the world's 940 million automobiles are winning out over the 2 billion poorest on the planet.

The United Nations Food and Agriculture Organization estimates that because of the recent food price spike the number of hungry people in the world jumped to over 1 billion in 2009. The world had been making progress in reducing hunger since the late 1960s, with the number of undernourished people falling to 825 million in the mid-1990s. But since then, hunger has spread and is likely to continue to do so unless fundamental food supply and demand trends are addressed.

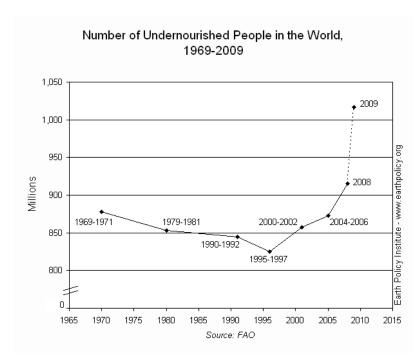


Figure 4. For the first time the number of hungry people topped 1 billion in 2009.

#### Future Threats: Peak Oil, Water Shortages, and Climate Change

As these statistics demonstrate, the world food situation is tight, even before the world has begun to experience the worst effects of peaking world oil production, water shortages, and climate change. When world oil production begins to decline, whether we are there now or even if it is delayed another 10 or 15 years, our energy-intensive food production and distribution system will certainly be put to the test.

While our underground repositories of "easy" oil are becoming harder to tap, our underground water supplies are also being stressed to the limits. Half the world's people live in countries where water tables are falling. This includes the world's three largest food producers: China, India, and the United States. World Bank numbers suggest that the food supply of some 175 million Indians is irrigated with water drawn from overpumped aquifers. This means that once those wells go dry, 175 million people will be in trouble. In China, some 130 million people are likely in the same boat.

Climate change is projected to increase water scarcity in many areas, as longer droughts and heat waves hit many parts of the world. Precipitation events are expected to veer to the extremes, bringing more droughts in some areas, but more flooding in others. Either way, farmers get hit.

A warmer globe also brings the loss of ice. As glaciers and ice caps melt, and as the oceans warm, sea level rises. The extent of Arctic sea ice has hit record lows in recent summers. This does not raise sea level directly because sea ice is already floating, but as the exposed darker waters absorb more heat from the sun, regional warming provokes the melting of ice sheets on nearby Greenland. Greenland glaciers have been melting at astounding rates, outpacing scientists' predictions. Altogether Greenland contains enough ice to raise seas by 7 meters (23 feet). At the South Pole, melting on the West Antarctic Ice Sheet, which contains enough ice to raise seas by 5 meters (16 feet), is accelerating. The ice sheet has lost some of its buttressing ice shelves in recent years, allowing glaciers to flow more quickly to the sea.

By the end of this century, without dramatic climate pollution reductions, sea level is expected to rise by up to 2 meters. Higher seas threaten many of the world's major cities, including London, Shanghai, Alexandria, Kolkata, Washington, and New York. Beyond the chaos that could result from millions of rising sea level migrants, higher oceans pose a particular risk to rice production. A 1-meter rise in sea level, well within the range of possibility for this century, would inundate half the riceland of Bangladesh, a country of 160 million people, and a third or more of the Mekong Delta, responsible for half the rice harvest of Vietnam (the world's second largest rice exporter).

As Asia's harvests are threatened by inundation by rising seas, they are also at risk from the loss of irrigation water as glaciers dwindle. In China, glaciologists estimate that two-thirds of country's glaciers could be gone by mid-century if the accelerated melting continues. Recent reports from the Himalayas reveal that many glaciers there are melting, as well. I recently had the pleasure of meeting Apa Sherpa from Nepal who holds the world record for summiting Mount Everest. During his 19 ascents and a lifetime in the mountains he has seen major changes. Expedition teams used to heat up ice and snow to get water for drinking and cooking. Now oftentimes water flows freely.

All the major rivers of Asia—including the Indus, Ganges, Mekong, Brahmaputra, Yellow, and Yangtze—are fed in part by glacial runoff. As the glaciers in the Himalayas and on the Tibetan plateau melt, these rivers could lose much of their dry season flow. The food prospects of well over 1 billion people in Asia depend on the mountaintop glacier "reservoirs in the sky" whose meltwater sustains irrigation.

Another effect of higher temperatures is falling crop yields. The rule of thumb emerging among scientists is that each 1 degree Celsius rise in temperature above the optimum during a plant's growing season shrinks yields by 10 percent. Chinese scientists recently warned that without actions to curb global warming, crop yields there would shrink by a third or more in the second half of this century. A study published in November by the U.K. Meteorological Office portends losses for other quintessential food cultures: In Italy, yields of the durum wheat used to make

pasta are predicted to fall starting in 2020. The Italian crop could disappear entirely by the end of the century as desert-like conditions cross the Mediterranean. The researchers predicted similar devastation for fruits and vegetables in Spain, potatoes and wheat in Poland, and grapes for wines and champagnes in France.

Looking back through history at previous civilizations that have collapsed, like the Sumerians, Mayans, or Easter Islanders, we see that a shortfall in the food supply was often the weak link. Is it possible that food could be the weak link for today's global civilization? In recent years the group of countries vulnerable to state failure—places like Somalia and Haiti and Yemen—has grown. Countries where governments are too weak to govern can become havens for terrorists, wellsprings for diseases like polio, or fonts for drugs. This deterioration of order already has some spillover effects, but thus far has been mostly localized. However, if in the future more governments struggle to ensure food supplies for their citizens, the risks mount for a failing state cascade, where such problems spill out far beyond national borders and become completely unmanageable.

# The Response: Plan B

With the trends of deterioration outpacing the trends of progress and our food supply in jeopardy, it is clear that business as usual is not working. When Plan A fails, what do we have to turn to? Plan B. Plan B has four main components: One, stabilize population; two, eradicate poverty; three, restore the earth's ecosystems; and four, stabilize climate. These goals are all interconnected. Action on all fronts is required to succeed.

Here I will go into some detail on the climate component. More information on all parts of Plan B is discussed in *Plan B 4.0: Mobilizing to Save Civilization*, by Lester R. Brown, which is available for free downloading at <a href="https://www.earthpolicy.org">www.earthpolicy.org</a>.

# Stabilizing Climate: Cutting Carbon Emissions 80 Percent by 2020

When deciding on the Plan B climate goals, Earth Policy Institute did not ask what would be easy or politically feasible. Instead we asked the question: "What is *necessary* to prevent dangerous climate change?"

The Plan B climate action strategy works in three areas—energy efficiency, renewable energy, and forestry and soils—to cut world net carbon emissions 80 percent by 2020.

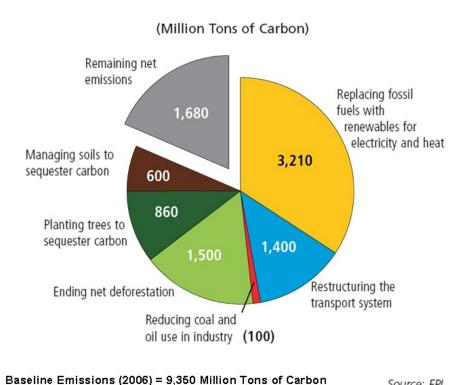


Figure 5. Plan B Carbon Dioxide Emissions Reduction Goals for 2020

Cutting net carbon emissions 80 percent by 2020 could prevent atmospheric carbon dioxide concentrations from exceeding 400 parts per million. This then sets the stage for reducing carbon concentrations. Already the world is at 387 ppm, yet a growing number of scientists, like NASA's James Hansen and Intergovernmental Panel on Climate Change head Rajendra Pachauri, are saying that we need to return to 350 ppm to avoid the most dangerous effects of global warming.

Source: EPI

#### **Using Energy More Efficiently**

On efficiency, we reach for the lowest hanging fruit and figure out how we can use energy more wisely, saving energy and money. It may sound cliché to say that we need to change our light bulbs (I often say that changing our politicians is far more crucial in the fight to arrest climate change), but light bulbs are no laughing matter. If you add up the energy savings from changing to more-efficient lighting in all the world's homes, businesses, and industry, we find we can lower global electricity use by 12 percent, enough to close more than 700 of the world's 2,700 coal-fired power plants. For households, this largely involves changing from inefficient incandescent bulbs to compact fluorescents that use one quarter the energy. Once the cost of highly efficient LEDs, which use just 10 percent the electricity of a comparable incandescent bulb, falls enough to make them more widely affordable, the efficiency savings can be even greater.

Switching to more-efficient household appliances, like refrigerators, computers, televisions, and washing machines, can achieve similar savings. The model to follow is Japan, where the Top Runner Program uses the most efficient technologies on the market to set the new standards for future production. In industry, taking best practices and applying them across steel, cement, and chemical manufacture will reap the biggest gains.

The largest energy efficiency potential is in the transportation sector. Redesigning cities for people rather than cars, and stepping up public transportation options and pedestrian and cycling infrastructure are high priorities, both for reducing energy use and for making cities more livable.

All together, the Plan B efficiency measures allow us to hold world energy demand flat to 2020.

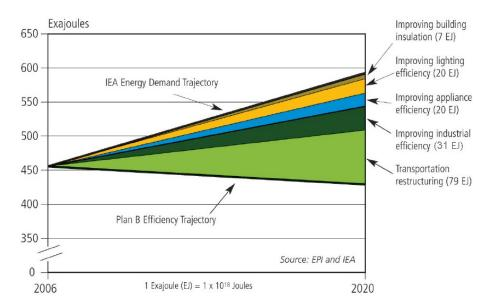


Figure 6. Plan B Energy Efficiency Measures Compared to IEA Projections

#### **An Energy Revolution**

The next step is to cut carbon emissions by replacing fossil fuels with renewable energy for electricity and heat production. Currently the world relies on coal for about 40 percent of its electricity consumption. In the Plan B economy, coal will be phased out and replaced by wind energy. Wind is abundant, inexhaustible, widely-distributed, clean, climate-neutral, and increasingly cheap. While coal seams will eventually be depleted and oil wells will run dry, the wind keeps on blowing. The Plan B goal for wind energy is 3 million megawatts by 2020. This would require erecting 1.5 million wind turbines over the next 10 years. 1.5 million turbines sounds like a lot, but we make 65 million cars each year. In fact, many of these wind turbines could be constructed in now-shuttered automobile assembly plants.

Wind energy is no longer marginal. The modern wind industry began in the United States in the late 1980s, but because of lack of investment in the United States, European countries, particularly Denmark and Germany, had long dominated the industry. Now turbines are going up around the world.

Today the U.S. state of Texas, long the country's top oil-producer, has wind projects on the books that once completed will produce more electricity than is currently consumed by the state's 24 million people. China has big plans for wind as well. The country is set to overtake the United States as the world's number one generator of electricity from wind within the next year or so. Seven megaprojects of more than 10,000 megawatts are in the works. When they are built they will supply more electricity from wind than was produced worldwide at the start of 2008. A recent study published in the journal *Science* analyzing wind speeds across the country found that China could generate enough electricity from the wind to meet its current consumption 7 times over.

Energy from the sun will also play a major role in the Plan B energy economy. One exciting development is the number of new solar water heaters in the world. Today in China some 27 million homes get hot water heated by the sun. In Austria, 15 percent of households have solar water heaters. Installations of solar photovoltaics that harness the sun's energy to create electricity are now doubling every couple of years, sprouting up on rooftops and soon to be seen in more utility-scale operations. (I like to envision "no rooftop left behind" campaign, where every building will sport solar panels, solar water heaters, and/or rooftop gardens.)

Another way to make use of the sun's abundant energy is with concentrating solar thermal power (CSP). This relatively simple technology uses mirrors to concentrate sunlight to heat a fluid that drives a turbine. It is taking off in Spain and undergoing a renaissance in the United States. The exciting thing about solar thermal power is that energy can be stored in molten salt for up to 8 hours after the sun has set

This past summer a consortium of companies, including ABB, Deutsche Bank, Munich Re, and Siemens, announced funding for the DESERTEC initiative to develop concentrating solar thermal power in the deserts of North Africa for delivery locally and also to Europe via undersea cables. Some predict that such projects could meet half of Europe's electricity needs. Already Algeria is planning to develop 6,000 megawatts of CSP for export to Europe, enough to power a country the size of Switzerland.

Geothermal energy is also seeing renewed interest. Nearly all of Iceland's homes have long been heated geothermally. Close to a quarter of the electricity produced in the Philippines is from geothermal power plants. In Indonesia, where declining oil production meant the country could not retain its OPEC membership, the state oil company Pertamina is starting to see the future and looking to become a big geothermal player.

All together, switching our electricity systems away from coal, oil, and some natural gas to wind, solar, geothermal, and small-scale hydro, tidal, and wave power can cut carbon emissions by more than a third.

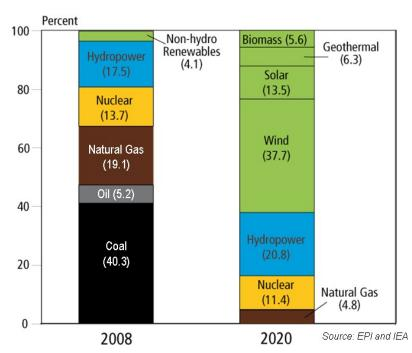


Figure 7. World Electricity Generation by Source in 2008 and in the Plan B Economy of 2020

### **Trees and Soils Store Carbon**

On top of the energy goals, Plan B reduces emissions through improved management of forests and soils. Putting an end to net deforestation worldwide can cut CO<sub>2</sub> emissions by another 16 percent. As most of the forest loss is occurring in developing countries, with Indonesia and Brazil responsible for the lion's share, this would require financial assistance from industrial countries.

Last, planting trees and managing soils to sequester carbon can absorb 15 percent of our current emissions. The United Nations Billion Tree Campaign can serve as an example.

# **Creating an Honest Market**

Not one of these Plan B initiatives depends on new technologies. We know what needs to be done to reduce CO<sub>2</sub> emissions 80 percent by 2020. Examples from around the world show us that we have the pieces of the puzzle. What is needed now is an honest market and the leadership to put the pieces together.

Our environmental bubble economy, dependent on continuous depletion of our natural capital, cannot be sustained. Leaving costs off the books can lead to disaster, yet our economy is full of costs that are not correctly accounted for. Until we incorporate the climate change and health costs of burning fossil fuels into their prices, young people and future generations are left to bear the full burden.

Plan B recommends restructuring our tax system so that we "tax what we burn, not what we earn," as some people (including Vice President Al Gore) have phrased it. This would mean increasing the price of carbon pollution by \$20 per ton each year so that we hit close to \$200 per ton by 2020, and offsetting that increase with a reduction in income taxes.

#### **A Wartime Mobilization**

Plan B 4.0 examines one particular historical model of rapid social transformation: the entry of the United States into the Second World War. On January 6, 1942, one month after the bombing of Pearl Harbor, President Franklin D. Roosevelt stood before the country and gave his State of the Union Address. In it he laid out the U.S. arms production goals, saying that the country would produce 45,000 tanks, 60,000 planes, 20,000 anti-aircraft guns, and 6 million tons of merchant shipping capacity. He challenged: "Let no man say it cannot be done."

These were enormous numbers, larger than anyone could reasonably fathom. Yet what Roosevelt realized was that the largest industrial capacity in the world at the time was in the U.S. automobile sector. So he called in the leaders of the auto companies and explained how they would help. And, indeed, from early 1942 through 1944 virtually no cars were produced, but we exceeded every one of those arms production goals.

It took ingenuity. Toy factories began producing compasses. Instead of spark plugs, we made machine guns. Instead of undergarments we made grenade belts. Every sector and every person got involved. The country mobilized its resources and completely restructured the economy, not in decades, not in years, but in a matter of months.

During World War II, it was a way of life that was at stake. Now, with our food supply ever dependent on healthy soils, water, and climate stability, it is the future of civilization that is at stake. We are in the middle of a race between tipping points, tipping points in our natural systems and in our political systems. Will the growing movement to close coal-fired power plants move fast enough to hold off the melting of the Greenland ice sheet? Can we cut carbon emissions quickly enough to minimize crop-withering heat waves? Can we slow deforestation in the Amazon rain forest fast enough to avoid it weakening and becoming vulnerable to fire?

Now is the time to act if we want to win this race. As Lester Brown notes, "Saving civilization is not a spectator sport." We all have a role to play.





# Global trends of fossil energy use in food production (1991-2003) in the context of peak oil and rising food prices.

# Abstract of the lecture by Mario Giampietro ICTA Universitat Autonoma Barcelona

In the last decades agriculture has shown a continuous increase in the energy input/output ratio (increasing dependency on fossil energy) of food production. This continuous increase has been driven by a steady trend in socioe-conomic and demographic changes considered at the national level. Previous studies of the link between fossil energy consumption and food production (Giampietro, 1997; 2002; 2003 Conforti and Giampietro, 1997; Giampietro et al. 1994; 1999) focused on the changes in the output/input energy ratio of agriculture - where output is the food energy in crops and input is the commercial energy embodied in technical inputs.

Changes in this ratio can be explained by looking at two key factors:

- 1. a continuous increase in socio-economic pressure defined as labor productivity, in terms of crop produced per hour of labour generated by the reduction of the fraction of farmers in the work force, associated with economic growth, which makes it necessary to produce more crops per hour of work in agriculture; and
- 2. a continuous increase in demographic pressure defined as land productivity, in terms of crop production per hectare generated by the reduction in available cropland per capita, associated with population growth and alternative land uses in society, which makes it necessary to boost the yields per hectare.

This type of analysis is particularly relevant in the current context of rising oil prices, related to the issue of peak oil, and rising food prices that could represent a dramatic problem for the urban population (in 2008 more than 50% of the world population is urban!). A possible reduction of fossil fuel inputs to agriculture, accompanied by an increase requirement in labour inputs and a reduction of transportation could eventually lead to a pattern of food

production being devoted primarily to local consumption. This could be a recipe for disaster for the growing mass of urban poor in many developing countries.

The analysis presented is based on a database covering a time window going from 1991 to 2003. The selected sample includes 21 countries representing America, Europe, Asia, Africa and Australia. The data are from the United Nations Food and Agriculture Organization (FAO).

The results show clearly that population growth and economic growth are determining a continuous increase in both demographic and socioeconomic pressure for national countries. This translates into the need of continuously boost the productivity of land and labour in food production, which in turn translates into a continuous increase in the requirement of capital and fossil energy to be invested in food production. Unfortunately, this severe lock-in is continuously increasing the requirement of fossil energy in food production. This is taking place at the very same moment in which: (i) the first consequences of peak-oil are becoming evident. We can no longer expect that oil will be cheap and abundant in the future; (ii) the concern for the environment is growing due to the growing awareness of the importance of preserving habitat for biodiversity (Millennium Ecosystem Assessment). 2004). We are told that we should decrease the intensity of exploitation of terrestrial ecosystems (moving away from High External Input Agriculture); (iii) the "biofuel fever" is reducing the amount of land, labour, technology and fossil energy that can be invested in food production.

# References

- 1. Conforti, P. and Giampietro, M. 1997. Fossil energy use in agriculture: an international comparison. Agriculture, Ecosystems and Environment 65: 231243.
- 2. Giampietro, M., Bukkens, S.G.F. and Pimentel, D. 1994. Models of energy analysis to assess the performance of food systems. Agricultural Systems 45: 19-41.
- 3. Giampietro, M. 1997. Socioeconomic pressure, demographic pressure,

- environmental loading and technological changes in agriculture. Agriculture, Ecosystems and Environment 65 (3): 201-229.
- 4. Giampietro, M., Bukkens, S.G.F. and Pimentel, D. 1999. General trends of technological changes in agriculture. Critical Reviews in Plant Sciences 18 (3): 261-282
- 5. Giampietro, M. 2002 Energy use in agriculture. In: Encyclopedia of Life Sciences. Nature Publishing Group. Accessibile su internet: http://www.els.net/
- 6. Giampietro M. 2003. Multi-Scale Integrated Analysis of Agro-ecosystems. CRC Press, Boca Raton, 472 pp.



# Reflections on the Power of Oil and Other Fossil Fuel Issues

Klaus Illum, ECO Consult, Denmark. December 2009

We live in a world powered by fossil fuels. Nowadays there is nothing - no thing - that is bought for money which is produced without using fossil fuels all along the production and distribution lines. Our food, clothing, transportation etc. is produced using fossil fuels. And fossil fuels are needed to build nuclear power plants as well as windmills.

For a minority of 1 billion people out of the world population soon reaching 7 billion fossil fuels have provided living conditions which our predecessors 200 years ago could and the billions of poor people today can only imagine to find in paradise: plenty of delicious food, plenty of clean and hot water in every tap, comfortable cars taking you anywhere at 100 kilometres per hour, Christmas holidays on other continents, etc. etc. - you name it.

Do we - the rich - rightfully enjoy the fruits of our ingenuity? No, not quite so. Rather we enjoy the entirely accidental occurrence of cheaply recoverable fossil fuels in the crust of the earth and we enjoy the divide between us, the rich minority, and the poor majority which historically is the result of the 500 years of Europe's gun-powder powered colonization of the rest of the world.

Now, as things fall apart, and we - the rich - are desperately, against all odds, seeking ways and means to sustain our paradisal living conditions, there is reason to reflect on the power of oil and some fossil fuel issues in general:

The physical power of oil	2
The ominous logics of the oil-based economy	5
The accidental circumstances	6
Visions of change	8
The fossil concept of energy as a commodity	9
Towards a future world without fossil fuels and nuclear power	2
In conclusion	12

In the course of a century the abundance of physical power provided by fossil fuels has changed the world - the way we live and as importantly the way we think. As we now enter the final stages of this short era in the history of mankind where all physical technologies, infrastructures, etc. are based on the abundance of cheap fossil fuel power, there is reason to reflect on the magnitude of this power as compared with the physical power available to mankind before the fossil fuel era and the power mankind may have to make do with hereafter.

Also, to comprehend the bad omens and the multitude and magnitude of the tasks involved in the transition to the post-fossil fuel world, one must recapitulate the accidental historical and geological circumstances which led to the present, unprecedented, singular point in the history of mankind.

Moreover, as we seek from this historically exceptional point of departure to find ways and means to accomplish the transition to the post fossil-fuel world in a constructive manner, we must thoroughly review the basic concepts and literary stereotypes which constitute the specific intellectual framework of the fossil-fuel era, primarily the concept of energy as a commodity and the concept of never ending economic growth inherent in economic theory and the liturgy of the modern political economy.

# *The physical power of oil*

First, a few examples may serve to visualise the physical power of oil as compared with the power which men or animals can yield.

We all have a feeling of the force of gravity and the power it takes to lift a heavy item. Building Stonehenge, the Egyptian pyramids, the Greek temples, the Roman aquaducts, and other great edifices around the world, men constructed leverage mechanisms which enabled hundreds or thousands of workers or slaves to lift huge blocks of stone or marble and place them in position high above the ground. Many tons of food were eaten to provide the men with the energy needed to carry out the heavy work. Nowadays a mobile crane powered by a diesel engine can lift a ten tonnes block 20 metres in less than a minute, burning only a spoonful or two of diesel oil to do the job.

# The shifts in the orders of magnitude in the fossil-fuel world:

Imagine:

13 persons in a lift. Total weight, say, 1,000 kg = 1 tonThe work done lifting them 4 floors up, 10 metres, is 0.027 kWh. About the same as the electric power used by a low-energy light bulb in one hour.

Surprising to the modern city-man, using 5,000 kWh of electric power a year: *Does it only take so little power to lift 13 persons 10 metres?* 

Conversely surprising to an Indian peasant having his first electric lamp installed: *Does it really take so much work to keep a low-energy bulb alight for one hour?* He knows by experience how much work it takes to lift 1 ton 10 metres.

Or compare the power of a horse toilsomely drawing a single-furrow plough through the soil at slow walking speed with a diesel-powered tractor easily drawing a ten-furrow plough four times faster. Or the *six*-horse team royal carriages in the 19<sup>th</sup> century with today's common *sixty*-horsepower small European cars.

The thrust power of the jet engines of a 40-tonnes aeroplane taking off at 500 kilometres per hour is a hundred times the power of any machine seen before the

20<sup>th</sup> century. The millions of tons of bombs which devastated the European cities during World War II and Korea and Vietnam thereafter could not have been spread without the power of oil. Neither could the atomic bombs which razed out Hiroshima and Nagasaki have been carried over the Pacific Ocean without oil.

The power of oil and fossil fuels in general came very cheaply as compared with power from other energy sources. Wind power is relatively cheap as compared with other non-fossil power sources. Yet, it would be an enormous economic undertaking to replace fossil fuels by wind power, even if the energy needs of the presently affluent OECD countries were reduced to 1/3:

World car production 2009:  $\sim$ 70 million cars\* \$10,000/car =  $\sim$ \$700 bn A global windmill industry with similar capacity could annually produce:

250,000 big 2 MW windmills of  $\sim$ \$3 million/windmill =  $\sim$ \$700 bn

Imagine that in the OECD countries by 2050 the total amounts of

- electric power
- heat, and
- motive power for transportation are reduced to 1/3 of the present amounts, and that
- people in other countries by 2050 enjoy the same per capita amounts as people in the OECD countries.

Were the resulting global power supply in 2050 to be achieved by wind power, using the most energy efficient conversion techniques, about 10 million 2 MW windmills should be erected around the world.

At a production rate of 250,000 windmills per year, comparable to the present global automobile production, it would take 40 years to produce and erect these 10 million windmills.

And along the way the costs of new electric grids plus the windmill maintenance costs would rise to about the same as the costs of producing and erecting the windmills.

Moreover, the costs of new electric transportation infrastructures are to be taken into account.

This example may serve to visualize the magnitudes of the investments needed to construct a future world in which a population of 7 or 9 million live in way which is comparable with the way we live in the presently affluent societies, albeit with much lower per capita energy needs. Indeed, fossil fuel power came very cheaply as compared with anything else.

*The ominous logics of the oil-based economy* 

All over the world cars, lorries, trucks and ships powered by oil have determined the development of cities and local, regional, national and international transportation infrastructures. Today no society can function without these ubiquitous vehicles.

There is a simple logic behind this development. Namely, that oil must be consumed at the same rate as it is extracted from the oil fields. At the beginning of the 20<sup>th</sup> century when abundant amounts of oil became cheaply available from the oil fields in Pennsylvania and Texas, there was little demand for oil. However, in 1876 the German engineer Nicolaus Otto had made his first four-stroke petrol engine and Rudolf Diesel had patented his diesel engine in 1892. Already in World War I these engines became essential sources of power in the war industry, powering military lorries and tanks, and cars for the high ranking officers.

After the war the proliferation of petrol and diesel engines in cars, lorries, trucks and tractors provided outlets for the equally rapid growth in the oil flow from the oil fields. Thus the profitable production of oil-powered vehicles made oil extraction profitable and vice versa. The vehicle industry and the oil industry went hand in hand, inseparably. The saving of oil by the construction of fuel-efficient engines was in nobody's interest as very cheap oil kept flowing in abundant amounts and powerful cars met the consumers' desires.

By this logic the world was transformed into the new shapes and dynamics one can see from the windows of an aeroplane circling over a city. The flows of cars on its motorways and roads and in its streets, like blood in its arteries and veins.

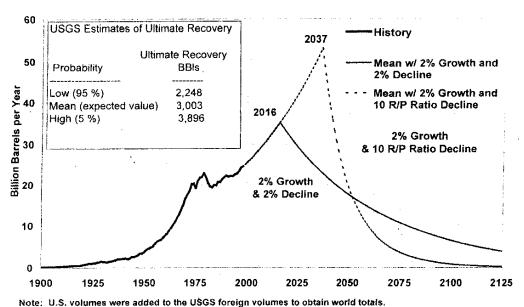
The future of this oil-based technology and economy holds an ominous perspective. As long as growing demand for oil, meaning more cars, trucks, tractors, and aeroplanes is met by growing amounts being extracted year by year, the world economy is becoming increasingly dependent on oil. Governments - building more motorways and airports - the motorcar industry, the aeroplane industry, and the oil industry all nourish the hope that this dependency on oil will continue to grow in the foreseeable future.

While the annual extraction capacities from existing oil fields are in decline, some new fields are still being found and by means of enhanced extraction techniques more oil can be squeezed out of what is called mature fields. However, some day the annual amounts which can be profitably extracted will decline - irreversibly. The sooner the better. Because the more oil the oil companies manage to squeeze out of the oil fields and sell at a competitive price, the steeper the fall in supply when the decline sets in. The more the world economy becomes dependent on cheap oil, the more cataclysmic the consequences when the demand can no longer be met.

This is illustrated by the US Department of Energy in Figure 1 below. In this figure it is assumed that 'Ultimate recovery', i.e. the total amount of oil recovered from oil fields in the 20<sup>th</sup> and 21<sup>st</sup> century, is 3,000 billion barrels, equal to the areas under the two curves (US Geological Survey's mean value estimate). If the annual oil extraction (production) = annual global consumption peaks in 2016 the decline rate could be 2 percent per annum. Should the oil companies find it profitable to make the huge investments needed to prolong the period of growth another 20 years, the world economy would in 2037 be much more dependent on oil (twice as many oil powered

cars, lorries, tractors, airplanes, etc.) when the dramatic decline sets in. This scenario is, however, unlikely because the high oil prices needed to make the investments profitable would curtail demand and thus extraction.

# Annual Production Scenarios with 2 Percent Growth Rates and Different Decline Methods



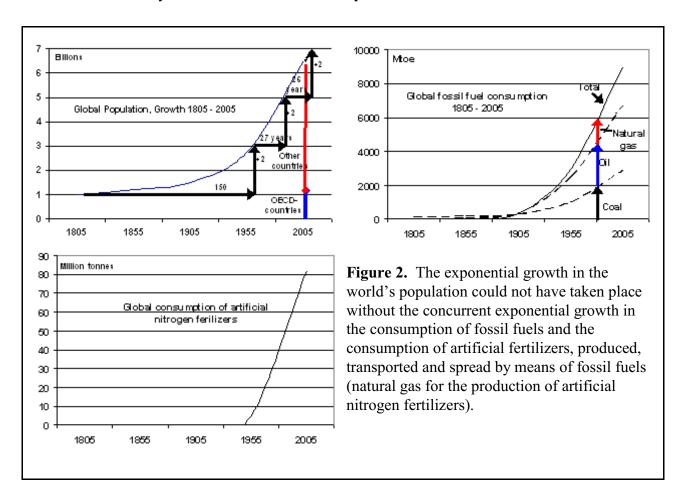
**Figure 1**. This figure was presented in 2000 by the US Department of Energy, Energy Information Administration (EIA). It shows in principle the dire consequences of continued efforts to defer the downturn of the annual supply of a limited resource, in casu oil: The higher the rise, the steeper the fall. In reality we will hardly see a pointed peak but rather an undulating plateau for some years before the irreversible decline sets in.

# The accidental circumstances

The modern - physically speaking - powerful world is generally considered to be the result of the continual progression in science and technology, a progression which will change its direction towards other power sources when oil becomes scarce. But that is not the case.

The history of mankind may in all respects be accidental. However, the accidental circumstances which resulted in exponential growth in populations and production, beginning in the 18<sup>th</sup> century and gaining unprecedented momentum in the 20<sup>th</sup> (see Figure 2) are unique. In the first place, the climatic and biological events about 150 millions of years ago which resulted in the deposition of organic material in deep waters, poor in oxygen, were accidental. So were the later tectonic upheavals which buried some of these organic masses deep in the crust of the Earth where the conversion to oil and gas took place under high temperatures and pressures. Most of the oil and gas escaped to the surface but some was trapped in pockets under impenetrable layers - the oil and gas fields. The estimates of the amounts of oil which at reasonable costs can be recovered from the oil fields range from 2,000 billion to 4,000 billion barrels. Presently about 1,100 billion barrels have be recovered and

burnt. The amount is accidental. Had there been only 1,000 billion barrels, our world had been very different from what it is today.



As regards the natural sciences, it was the discovery of the atmosphere and the pressure of air in the 16<sup>th</sup> and the 17<sup>th</sup> century that blazed the intellectual trail which enabled Thomas Newcomen to foster the idea of a steam engine and in 1712 to build an engine that actually worked. From then on, the development of powerful machines driven by coal, oil or gas was primarily the result of the symbioses between the fossil fuels and the machines, brought about by a few key inventions made by a few ingenious engineers.

Without coal the proliferation of the steam engine could not have taken place and without the steam engine, coal could not be mined and transported.

Without the steam engine as a forerunner, the petrol and diesel engines could not have been constructed within a few years because the industrial manufacturing of the engine parts - cylinder blocks, pistons, crank shafts, connection rods, etc. - would not have been in place.

And without the oil-powered engines the exploration of oil fields and the extraction of their contents would have been neither technically nor economically feasible to the extent we have seen since the 1930s.

Nevertheless, as oil becomes scarce and fossil fuels in general must be abandoned because of their impact on the global climate, it is generally believed that other energy technologies can provide the same abundance of power which was accidentally provided by oil, gas and coal. It's believed that unsustainable economic growth, based on fossil fuels, can be transformed into sustainable economic growth, based on the so-called 'renewable energy sources'. That without fossil fuels sufficient food can produced to feed a global population which may grow to 9 billion people by 2050.

However, there is no factual evidence to support such wishful thinking. It may appear that the accidental occurrence of fossil fuels is a curse rather than a blessing as metaphorized by the following little allegory:

On an island far out at sea a flock of hens, roosters and chickens live very well. Their number is limited by the annual recuperation cycle of the grass, other vegetation, worms, and insects on which they feed. But one day a hundred barrels of grain are washed ashore from a wrecked ship. Suddenly there is plenty of food. Within a short time they grow in numbers. They grow big and fat from the ample supply of food and their excrements pollute the soil. The island's natural life cycles are disrupted. After a while most of the grain has been consumed and what is left has been trampled down into the soil. Now they are too many to live from the vegetation, much of which has been laid waste.

Had they found only a few barrels of grain, they would not have been led into such disarray.

# Visions of change

In the so-called developed world the access to abundant amounts of cheap fossil fuels has not only led to overweight economies. It has also brought about the economic surplus needed to develop the multitudes of new technologies which might provide ways and means to develop viable post fossil-fuel societies.

However, the analysis of ways and means to accomplish the transition to the post fossil-fuel world has been left mainly to economists, visionary greens, politicians, journalists, authors and some industrialists who find profitable prospects in the marketing of green technologies. Even though the combined technological, societal, and economic challenges involved in the transition call for comprehensive, multi-disciplinary analyses of feasible strategies.

In his widely quoted report *The Economics of Climate Change* - The Stern Report - the economist Nicolas Stern wrote in 2007, two years ago:

"If economics is used to design cost-effective policies, then taking action to tackle climate change will enable societies' potential for well-being to increase much faster in the long run than without action; we can be 'green' and grow. Indeed, if we are not 'green', we will eventually undermine growth, however measured".

If economics provides guidance on the way to green prosperity, why then did mainstream economists lead us into the present economic and environmental

calamities? Since 1987, when the Brundtland report *Our Common Future* introduced the concept of 'sustainable development' and warned about the risk of climate change, economists have dismissed the ever-growing evidence that the liturgically praised economic growth is unsustainable. The policies they designed are cost-effective only as long as fossil fuels are very cheap and the environmental costs of burning them are paid by those not enjoying their power or, regarding the affluent societies, are deferred a decade or two.

As we have seen, the exponential economic growth in the 19<sup>th</sup> and the 20<sup>th</sup> century was accidental - based on the power provided by cheap fossil fuels. Current conventional economics are based on economic growth theories and models emanated from the fossil-fuel powered economy. Without the abundance of fossil fuel power they would hardly have come into existence.

Regarding technology, the most salient vision of changes which the costeffective, new economic conditions should bring about is conveyed by the notion of 'energy efficiency' - meaning that in future the use of fossil fuels should be less wasteful than it has been hitherto. What the notion of 'energy efficiency' tacitly implies is the lamentable fact that because fossil fuels, oil in particular, have been so cheap, the depletion of the resources and the accompanying CO2 emission has taken place at a much faster rate than would have been the case if the economic measures now advocated had been adopted twenty years ago.

Alongside the prospects of 'energy efficiency', progress in the development of 'renewable energy sources' should mitigate climate change and pave the way to the post fossil-fuel world. It should be noted, however, that 'renewable energy' is not a technological category of energy sources. It is a popular notion which encompasses every earthly energy source except fossil fuels and nuclear power. The amount of 'renewable energy' being utilized is unmeasurable and in any case an irrelevant quantity. What matters is the amounts of fossil fuels being burned and the amounts of radioactive waste being produced in nuclear power stations and there is no simple relationship between these quantities and the quantities of renewable energy, however measured .

## The fossil concept of energy as a commodity

These reflections on the concepts of 'energy efficiency' and 'renewable energy' lead to the question: What, in the minds of economists, politicians, public servants, and other laymen in the field of thermodynamics, does the word 'energy' actually mean?

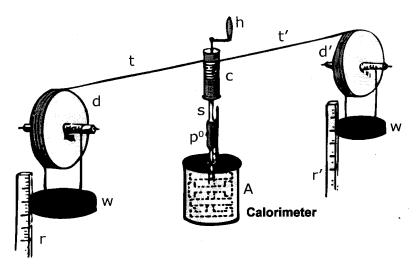
Etymologically the word stems from the Indoeuropean word 'uergon' which - as one can hear - is the origin of 'work'. In classical Greek it became 'érgon', 'enérgon', and 'enérgeia' meaning the ability to perform work. Until the 19<sup>th</sup> century the word was rarely used in literature. Nowadays it is commonly used in expressions like "he is very energetic", "one uses a lot of energy when jogging", "I don't have the energy to do the job", etc.

That 'energy' is lost in the carrying out of any kind of work and has to be renewed is well known. Life is incredibly complex organizations of unstable chemical and electro-chemical states constantly decaying into entropy and renewed by recuperating energy flows. The technological aids to human life are very simple

imitations of biological organizations: Machines which utilize the chemical energy potentials of fuels and free oxygen (in engines and boilers); the gravitational potentials (in hydro power stations); the kinetic potentials of the atmosphere (in windmills); and finally the electric potentials generated by the machines (in electric motors, lamps, etc.).

All potential energy sources decay into entropy sinks of low-temperature heat. Thermodynamic engineering is about the design of machines which control the decay in such a manner that the decay processes yield useful energy, viz. the loss of potential gravitational energy in a waterfall as against the generation of electric power by means of a turbine which controls the water flow; or the loss of potential chemical energy when oil is burned in a simple boiler as against the generation of mechanical power when the combustion is controlled in an engine.

Energy is lost in all processes and must be replenished or renewed. Biology and technology is all about organization and control of the flows of energy towards the low-temperature entropy sinks in such a manner that useful power is obtained along the way.



**Figure 3.** Joule's experiment: The work performed by the force of gravity when the two weights move downwards is not lost but converted into heat (calories, the imaginary substance) by the propeller rotating in the calorimeter. However, the small rise in temperature is of no useful value. What is potentially useful is lost. Likewise, the potentially useful power from the electric grid or from oil - which can move trains and lift heavy items is mostly lost when converted into low-temperature heat for room heating or warm water.

Electrically driven heat pumps can provide low-temperature heat using less than a third of the power spent in a simple electric heater, even though losses because of temperature differences within the device also occur in heat pumps. However, if the electric power is generated in fossil fuel-driven power stations with an efficiency of about 40 percent, the fuel consumption for low-temperature heating is only about 20 percent smaller than the fuel consumption using an oil or gas boiler. By means of an oil or gas fired engine driving a heat pump the fuel consumption can be reduced to less than 50 percent as compared with an oil or gas boiler because the heat from the engine's cooling circuits is added to the heat from the heat pump. Thus the amounts of electric power or fuels needed to provide low-temperature heat strongly depends on the technique being used.

In classical physics, however, energy is something else. The conservation of energy is one of the basic principles, like the conservation of mass and the conservation of electric charge. It was discovered by James Joule (1818-1889). His famous ground-breaking experiment - see Figure 3 - showed that when the weights moved down, the work transferred to the propeller in the cylinder vessel - the calorimeter - was converted into heat. Something is conserved: the mechanical work is not lost but converted into an equivalent amount of heat. That 'something' Joule - unfortunately - called 'energy'. Later, as the theory of thermodynamics matured, 'energy' was defined as a thermodynamic state function - something very abstract and entirely incomprehensible to laymen.

Thus, the word 'energy' has two very different meanings. The one is the original, intuitively comprehensible meaning: the energy of unstable states driving all biological processes and machines and lost in the process. The other is the physical meaning: the thermodynamic state function which is constant (conserved) but incomprehensible to laymen who nevertheless believe that they know what it means.

Strangely, many believe that they comprehend the 1. law of thermodynamics, which states the conservation of energy in a closed (adiabatic) system, although the 1. law is a corollary (an immediate implication) of the definition of energy, which very few are acquainted with. There against, the 2. law of thermodynamics is believed to be difficult to comprehend although it essentially states the well known experience that any system when kept in isolation without renewal of its internal unstable states will decay into a stable (dead) state.

'Energy' found its way into the political vocabulary during the oil crises from 1973 to 1980. Few of the politicians, economists and bureaucrats who adopted the word pondered on its meaning. Most had learned in school that 'energy' is something which can be measured by means of a calorimeter: some substance - calory - which exists in different forms: fuels, electricity, heat, and mechanical power. An understanding which allows energy bookkeeping accounts to be kept in the same manner as monetary bookkeeping accounts. Disregarding the fact that the sum of the energy values of a quantity of oil, a quantity of electric power, and a quantity of low-temperature heat from a solar absorber is a number which is no more relevant than the sum, measured in litres, of a bottle of water, a bottle of whiskey, and a bottle of milk.

It is true that

\* 1 litre of water + 1 litre of whiskey + 1 litre of milk makes 3 litres. Likewise.

it is true that

\* 1 GJ of oil + 1 GJ of electric power + 1 GJ of heat from solar collectors makes 3 GJ

But the summations are irrelevant for any practical purpose.

Nevertheless, the energy statistics upon which energy policies are based consist of such irrelevant summations, e.g. gross energy consumption, renewable energy totals, etc.

Moreover, the concept of energy as a tradeable commodity is readily derived from the concept of energy as a substance.

In particular, electric power, conceived of as an energy commodity, is traded on electricity markets where all sorts of different means of power generation: coal-fired power stations, gas-fired power stations, hydropower, nuclear power, biomass fired power stations, windmills, and photovoltaic panels compete although they generate electric power under very different economic and operational conditions. This is clearly irrational because market competition implies that producers whose costs are higher than others loose their market share. But we need windmills, solar power, biogas-fired cogeneration plant, etc. even though these power sources may be more expensive than power stations fired by cheap coal.

Had the development of the industrialized societies not been powered by fossil fuels, this obviously irrational concept of energy as a substance and a tradeable commodity would not have prevailed. It is inherently associated with the unique properties of coal and oil and partly natural gas: high energy intensity and easy to transport and store.

## Towards a future world without fossil fuels and nuclear power

In a future world without fossil fuels and nuclear power there'll be no consumption of energy. A forest, a green field, a windmill and a photovoltaic panel does not consume energy. These biological subsystems and technological artefacts will all be integral parts of complex energy systems, designed and operated so as to provide the energy in the form of food, fuels and electric power needed to support life in human habitats. Economic management will have been restored to its original objective: namely to ensure that available resources are efficiently used in a sustainable manner.

The term 'renewable energy' will be relegated to the chapters in history books which tell about the late fossil-fuel era. 'Renewable energy' is a meaningless concept in a world where energy technology is all about the organization of energy systems which make efficient use of the many different energy flows in the atmosphere, the hydrosphere, and the biosphere.

In the search for ways and means to accomplish the transition to the post fossil-fuel world in a constructive manner we must abandon the conceptual stereotypes which are rooted in the fossil-fuel economy. In particular, we must reinstall the original concept of 'energy' as a useful property of unstable states in complex systems, as against the fossil-fuel world's concept of 'energy' as a substance and a tradeable commodity.

As Albert Einstein said: "No problem can be solved from the same level of consciousness that created it". We will not find feasible solutions to the climate problem created by fossil fuels as long as we think in terms and stereotypes which have their origin in the economy and technology of the fossil-fuel world.

### In conclusion

Oil, natural gas, and coal are power sources external to the biosphere. They have exceptional energy intensities as compared to the energy sources originating from the annual life cycles of the biosphere and the aero- and hydrodynamics of the

atmosphere. They are easy to transport and store, and they have been cheaply recoverable.

In symbiosis with the oil-powered-vehicle industries the oil industry has created a global industrial production system in which trans-national companies can move their factories to countries where, for the time being, labour is cheapest. On satellite photos of the globe at night one can see the electric light radiating from the cities of the affluent countries but not the smoke from the mostly coal-fired power stations which provide cheap electricity to high-rise city centres and suburbs, built with fossil fuel and heated with fossil fuels. At daytime the satellite photos show the scars where rainforests have been cut down by means of oil-powered machinery and replaced by soya fields delivering feedstock to distant animal farms or palm trees delivering palm oil to the world growing motorcar fleets. Also, one can see the glaciers and polar ice sheets, which are retreating as the temperature rises because of the greenhouse effect of the billions of tonnes CO2 emitted by the burning of fossil fuels and the burning of forests. However, one cannot see the extinction of life in the oceans caused by the globally operating trawler fleet's depletion of fish stocks and the heating of the water.

Thus the unrestricted use of fossil fuels - power sources external to the biosphere - has rendered unprecedented wealth to a minority of the worlds population and caused havoc in the planets life cycles. In the economic-growth theories of the fossil-fuel era the destructions are included as the so-called 'externalities. In the Stern report *The Economics of Climate Change* (2007) Nicolas Stern writes: "Climate change is an externality that is global in both its causes and consequences. Both involve deep inequalities that are relevant are relevant for policy" (op.cit.p.33). That does not make sense because outside the infected biosphere there is the empty space. Climate change with its associated calamities are not external but internal to the biosphere. It causes internal dysfunctions of the life cycles of the entire biosphere. Particular externalities may be repaired by specific economic remedies. Internal dysfunctions of the global economic system as a whole call for a thorough revision of the economic principles governing the behaviour of people: an economy for the common good which serves to utilize the planet's natural resources in manners which preserve them for future generations.

A peaceful, constructive transition to the post fossil-fuel era is not only a matter of new technologies. It entails a revolution in the way we conceive of ourselves as party in the life cycles of the biosphere. We must acknowledge that the unprecedented external physical power of fossil fuels, which for a short while in history has rendered exponential growth in populations and production possible, has not enabled us to control the basic conditions for life on Earth.



# **Climate Conflicts and Food Security**

Symposium on Energy, Climate Change and Global Food Security Ørsted Institute, University of Copenhagen, December 4, 2009

Jürgen Scheffran<sup>1</sup>

#### Introduction

Global warming has significant potential implications for security and conflict. Several studies argue that climate change aggravates environmental degradation and resource scarcity, which may contribute to violent conflict in a number of ways (e.g. Campbell et al. 2007; CNA 2007; Maas/Tänzler 2009; WBGU 2008). Possible conflict constellations include water scarcity, food insecurity, floods and storms, and mass migrations. The causal chains from climate stress to human insecurity, societal instability and violent conflict are complex and shaped by many interactions that are not yet fully understood.

Although the most serious climate risks and conflicts are expected in poor countries that are vulnerable to climate change and have less adaptive capacity, wealthy countries are not immune to such threats either. As climate change increases the inequality between the rich and the poor, pressure for large-scale migration could mount on a regional and global scale. In the worst-affected regions of the world, conflicts may spread to neighboring states, e.g. through refugee movements, ethnic links, environmental resource flows, or arms exports. Such spillover effects could destabilize entire regions and expand the geographical extent of a crisis, overstretching global and regional governance structures. The devastating impact of hurricane Katrina in 2005 and the 2003 heat wave in Europe demonstrated that not only poor countries are vulnerable to climate change but that the world's richest nations can be seriously affected by severe weather events as well. Developed countries cannot ignore the possible economic impacts and migratory pressures and may be drawn into climate-induced conflicts in regions that are particularly hit by the impacts. Furthermore, climate change can increase resource competition between major powers (e.g. in the Arctic) and induce geopolitical strategies involving additional risk and conflict potential (e.g. expansion of nuclear power, bioenergy, geoengineering).

#### The Debate on Environmental Conflicts

Several studies and research groups have examined how the scarcity of natural resources affects violence and armed struggle. These include the Toronto Project on Environment, Population and Security (Homer-Dixon 1991, 1994), the Swiss Environment and Conflict Project (ENCOP) (Baechler 1999), the International Peace Research Institute Oslo (Gleditsch 1997), the Woodrow Wilson Center's Environmental Change and Security Project (Dabelko/Dabelko 1995), and the Adelphi research group (Carius/Lietzmann 1999, Carius et al. 2006; 2008). The basic assumption here is that fresh water, arable land and other resources need to be available, in sufficient quantity and quality to allow human survival. Homer-Dixon (1999) notes that environmental degradation rarely results in direct violence. Instead, it can become a lasting root cause of conflict, continuously eroding the resilience of societies to resolve conflictive situations in a peaceful way. Changes in the environment do not normally occur in obvious or sudden shifts, but slowly unsettle the complex balance of ecosystems. The review of 73 empirically recorded "environmental conflicts" which occurred between 1980 and 2005 showed that these had a regional scope and did not yet present a serious threat to international security (Carius et al. 2006).

<sup>&</sup>lt;sup>1</sup> Author contact: Research Group Climate Change and Security (CLISEC), Institute for Geography, KlimaCampus, University Hamburg, Germany. Email: juergen.scheffran@zmaw.de, web: clisec.zmaw.de. This work was supported in part by the German Science Foundation (DFG) through the Cluster of Excellence 'CliSAP' (EXC177).

A number of researchers have questioned the usefulness of the concepts of environmental conflict or ecological security (Deudney 1991, Brock 1997), and provide alternative perspectives on the relationship between violence, resources and environment (Peluso/Watts 2001). According to Gleditsch (1998) the meaning of "environmental conflict" is often not clear and important variables are neglected. Some models are virtually untestable; the causality of the relationship is sometimes reversed; foreign and domestic conflict are not distinguished. Barnett (2000) argues that the environment–conflict hypothesis is theoretically rather than empirically driven. Some point out that not the scarcity of natural resources is driving conflict but their abundance (Collier 2000; de Soysa 2000; Le Billon 2001).

### **Climate Change and Security**

The environmental-conflict hypothesis is put to a test by the emerging debate on climate change and security. With increasing indications of climate change, the implications for society, foreign policy and security will become more relevant (Ott 2001). However, the issue is complex and covers highly uncertain future developments which preclude simple predictions from previous data. The research literature does not provide sufficient evidence to support a clear causal relationship between climate change and security (Barnett 2003, Barnett/Adger 2007, Nordås/Gleditsch 2007, Raleigh/Urdal 2007). A systematic and integrated analysis of the climate-security link is still missing. The fourth assessment report by the Intergovernmental Panel on Climate Change (IPCC) does not focus on the linkages between climate change and potential social tension and conflict (IPCC 2007, Nordas/Gleditsch 2009), but discusses the connection between biogeophysical factors and new risks, for example in Africa, South and Central Asia. Devastating impacts in developing countries on food and water availability, and large-scale events such as loss of glacial meltwater or sea-level rise, could affect large populations. It is unclear yet how human beings and their societies respond to the expected dramatic consequences of climate change and whether the social stress would lead to more security risks and conflicts or to more cooperation.

The expected magnitude of global warming could severely undermine human security and overwhelm adaptive capacities of societies in many world regions, bearing a significant conflict potential. Since 2007 interest in the climate-security nexus has increased in the international community and has contributed to the securitization of the climate debate in the political arena (Brauch 2009; Brown 2007; Brzoska 2009; Carius et al. 2008; Scheffran 2008a, 2009a). In April 2007, the U.N. Security Council for the first time discussed the security risks of climate change (UNSC 2007), and in June 2009, the UN General Assembly requested a report on climate change and its potential security implications (UNGA 2009). The EU High Representative and the European Commission, in part with a view on growing tension on Arctic resources, suggested that "climate change acts as a threat multiplier, worsening existing tensions in countries and regions which are already fragile and conflict-prone." (European Commission 2008).

Several think tanks and advisory panels have published studies that analyzed the potential security implications of climate change. A Washington-based panel of experts asserted that climate change "has the potential to be one of the greatest national security challenges that this or any other generation of policy makers is likely to confront."(Campbell et al. 2007) A panel of retired admirals and generals identified climate change as a "threat multiplier" that undermines international and human security and aggravates conflict in many parts of the world (CNA 2007). The German Advisory Council on Global Change concluded that climate change could overwhelm adaptive capacities of many societies, leading to instability and conflict (WBGU 2008), and identified four main conflict constellations as a consequence of dangerous climate change: water scarcity, food scarcity, increased disaster risks and mass migration. Some regions such as Bangladesh and the African Sahel are more vulnerable due to their geographic and socio-economic conditions and the lack of adaptation capabilities. Hot spots are those areas where a strong linkage between climate-induced environmental change and security risks could emerge (Hare 2006, Schellnhuber et al. 2006, WBGU 2008).

In addition, a number of recent studies discuss the potential security implications of climate change on the local, regional and global levels (for an overview see Maas/Tänzler 2009). While focusing generally on plausible scenarios, these studies have been mostly desk-based and global in approach, thus missing reliability and validity. There is further need to design interdisciplinary

assessment approaches to improve the understanding how actors are adapting to climate change and how political guidance needs to be designed to avoid potential security implications.

By triggering a cycle of environmental degradation, economic decline, social unrest and political instability, climate change may become a crucial issue of security and conflict. In parts of the world (notably in Africa, Asia and Latin America) the erosion of social order, state failure and violence go hand in hand. In the worst-affected regions, climate change could contribute to the proliferation of risk and act as a threat multiplier. Risks and conflicts may spread to neighbouring states, e.g. through refugee flows, ethnic links, environmental resource flows or arms exports. Such spillover effects can destabilize regions and expand the geographical extent of a crisis, overstretching global and regional governance structures.(WBGU 2008) Potential security impacts also depend on the degree of temperature rise. According to Campbell et al. (2007) a temperature rise of 5.6°C by 2100 would be a catastrophic scenario with almost inconceivable challenges for human society.

Affected by climate change are in the first place human beings. Concepts of "human security" (King/Murray 2001/2002; Owen 2004, UNDP 1994) focus on "shielding people from critical and pervasive threats and empowering them to take charge of their lives" (CHS, 2003). If the impacts affect the whole society, they may also become an issue for national, international or global security. Some of the described climate impacts may indeed force governments and even the UN Security Council to take actions, some of which could involve the military (e.g. for disaster management, in response to massive refugee flows, or in conflicts induced by environmental stress). That does not imply that global warming is predominantly a threat for national or international security or that it will lead to a military confrontation.

The conflict constellations of WBGU could trigger national and international distributional conflicts and intensify problems such as state failure, the erosion of social order, and rising violence. In the most vulnerable regions, instability and conflict could proliferate and overstretch the regional and global governance system. Most affected will be weak, poor and fragile states, which are unable to cope with climate impacts. Although climate-induced inter-state wars are unlikely, climate risks will be further exacerbated by high population growth and density, resource scarcity (farmland, water) and a low level of economic development, Refugee flows, arms trafficking and combat have a spillover effect that transcends national borders.

### **North-South Challenges of Global Warming**

In less wealthy regions climate change adds to already stressing conditions--high population growth, inadequate freshwater supplies, strained agricultural resources, poor health services, economic decline and weak political institutions—and may become an additional obstacle to economic growth, development and political stability (UNDP 2007). Due to water scarcity and soil degradation, agricultural yields will further drop. Extreme weather events put the economic infrastructure at risk, including industrial sites and production facilities as well as networks for transportation and supply of goods. Depending on their type and intensity, climate impacts become a major obstacle to economic growth, regionally as well as globally. Empirical studies show that poor countries are far more vulnerable to conflict than wealthy countries. Climate change can thus reinforce obstacles to development and heighten poverty, thereby increasing the risk of conflicts in these societies.

In societies on the edge to instability the marginal impact of climate change can make a big difference. "Failing states" with weak governance structures have inadequate management and problem solving capacities and cannot guarantee the core functions of government, including law, public order and the monopoly on the use of force, all of which are pillars of security and stability. States that are unable to protect citizens from harm are lacking legitimacy. Particularly vulnerable are societies in transition from authoritarian to democratic systems, such as many African countries. Weak governance structures in fragile states become a source of conflicts and undermine the ability to manage and resolve the underlying problems, further dissolving state structures.

Some regions such as Bangladesh and the African Sahel are more vulnerable due to their geographic and socio-economic conditions and the lack of adaptation capabilities: "Poor communities can be especially vulnerable, in particular those concentrated in high-risk areas. They tend to have more limited adaptive capacities, and are more dependent on climate-sensitive resources such as local water and food supplies." (IPCC 2007, WG2) According to Nordas/Gleditsch (2005) those with ample

resources "will be more able to protect themselves against environmental degradation, relative to those living on the edge of subsistence who will be pushed further towards the limit of survival."

While most serious climate risks and conflicts are expected in poor countries which are vulnerable to climate change and have less capital to invest in adaptation, more wealthy countries are not immune. Although the impacts on some developed countries may be moderate or even positive at small temperature change (greater agricultural productivity, reduced winter heating bills, fewer winter deaths), they will become more damaging at higher temperatures as predicted towards the end of this century.

Stern et al. (2006: part 2, p.138) conclude that the costs of climate change for developed countries "could reach several percent of GDP as higher temperatures lead to a sharp increase in extreme weather events and large-scale changes." Rising temperatures exacerbate existing water shortages on dry land in Southern Europe, California and South West Australia; reduce human security and agricultural output, increase the investment required in infrastructure and the costs of damaging storms and floods, droughts, heat waves and forest fires. During the 2003 heatwave in Europe 35,000 people died and agricultural losses reached \$15 billion. Abrupt and large-scale changes in the climate system could have a direct impact on the economies of developed countries, ranging from several meters of sea level rise, following the melting of the Greenland ice sheet, to several degrees of cooling in Northern Europe after collapse of the thermohaline circulation. As the impacts become more damaging, they may have severe consequences for developed economies, including population movements and disruption to global trade and financial markets (Stern et al. 2006).

These developments may undermine the ability of governments to satisfy the citizens' needs and to provide the population with opportunities for wealth and prosperity. Combining the pressure from outside with a reduced ability of governments to prevent and cope with damages and their economic impacts, including high unemployment, may become a task too big for many societies whose social stability may suffer. A striking example has been the Hurricane Katrina, the most costly natural disaster so far, which severely affected a whole region of the United States and demonstrated the inability of the world's most powerful nation to cope with such a natural disaster. Two years after the disaster tens of thousands of people have not returned to their homes. As this example shows, the poorest will also be the most vulnerable in developed countries. People on lower incomes are more likely to live in poor-quality housing in higher-risk areas and have fewer financial resources to cope with climate change (Stern et al. 2006).

As climate change raises existing inequalities between rich and poor, pressures for long-distance and large-scale migration are likely to grow on a regional and global scale. Devastating effects in developing countries on food and water availability, and large-scale events such as monsoon failure or loss of glacial meltwater, could trigger large-scale population movements and regional conflicts. Developed countries cannot ignore the economic impacts and the migratory pressures and may be drawn into climate-induced conflicts in regions that are hardest hit by the impacts. In an interconnected globalized world there is no protective wall against the regional impacts of global warming behind which the industrialized world could hide.

Whether climate change favors conflict or cooperation critically depends on the perceptions and responses of the actors involved and on societal structures and institutions. The connections are complex and a function of circumstances. Global warming affects each region of the world differently. Countries and communities which feel currently immune to climate change impacts may become vulnerable in a later period. Due to non-linear effects, an increase in global mean temperature above a certain threshold (such as 2°C) may result in disproportionate impacts, such as widespread reduction of agricultural output in regions of Africa, South Asia or Central and South America. Food insecurity in one country may further increase competition of resources and force population to migrate into neighbor countries. In some cases climate change could interact with other forces to degenerate into armed conflicts, in other cases the suffering of people may strengthen the readiness to help and cooperate. For instance, the expected flooding of Small-Island States has strengthened international support for emission reductions.

### **Global Warming and the Food Crisis**

Although global food production has more than doubled between 1961 and 2003, more than 850 million people are undernourished, and agricultural areas are overexploited in many parts of the world.

In addition, the number of people without access to safe drinking water is estimated at 1.1 billion. Thanks to the "Green Revolution" which is largely due to rising land productivity, global cereal production has grown faster than the world population (Figure 1). At the same time, meat production has considerably increased and much of the livestock is not fed on grass but on cereals, of which only about 10 per cent is converted into meat mass (WBGU 2008). Without climate change, food security is expected to improve globally and the proportion of undernourished people would fall from 17 per cent at the beginning of the millenium to 11 per cent in 2015, and to six per cent in 2030 (FAO 2002).

Based on predicted population growth and assumptions about trends in food consumption, the scenarios from the Millennium Ecosystem Assessment assume a global rise in demand for food of 60–85 per cent by 2050 (MA 2005a), while global food production and per-capita food yield will also rise. In some regions (North Africa, Middle East and sub-Saharan Africa), per-capita food yields of staple foods are expected to stagnate or decline. According to the FAO, many developing countries will become increasingly dependent on imports. Although the area of agricultural land will continue to expand in developing countries, part of this land will be contracted by industrialized countries. Irrigated areas in developing countries are projected to increase from 202 million hectares (1997/99) to 242 million hectares by 2030. In addition, the quality and availability of land will decline in some regions due to soil erosion, deforestation or climate change (FAO 2002, 2003; OECD-FAO, 2005, 2006).

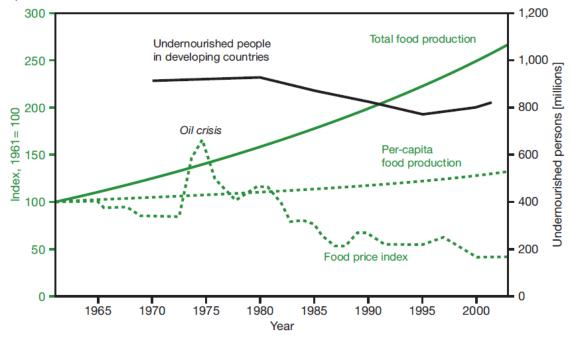


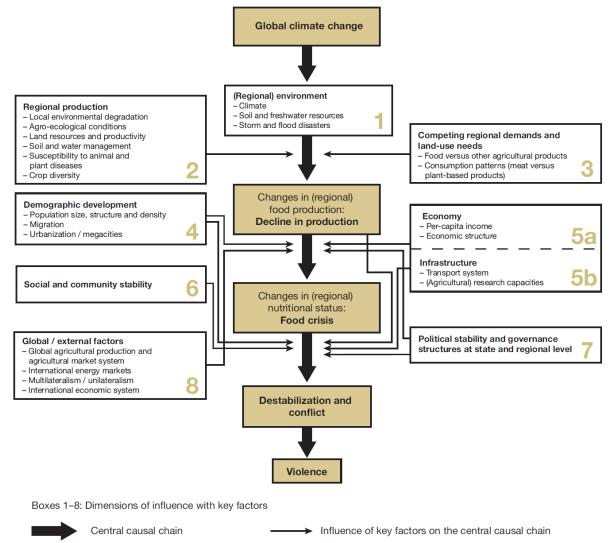
Figure 1: Change of key variables of global food security 1960–2003 (Source: Le Monde diplomatique 2007)

Agriculture is exposed to stochastic weather events which are driven by the uncertainties of long-term climate change. Although in the near term, climate change is not expected to depress global food availability, it will likely reduce crop productivity and worsen malnutrition and food insecurity in the long term, with significant variations from region to region. Food production is most severely threatened by global warming in lower latitudes, particularly through loss of cereal harvests and insufficient adaptive capacities (IPCC 2007). For a moderate climate change (up to about 2 °C) production gains in industrialized countries will likely be sufficient to make up for losses of production in developing countries (FAO 2005c; OECD-FAO 2005, 2006). A global warming of between 2 and 4 degrees Celsius would decrease agricultural productivity in many regions which would be substantially reinforced by desertification, soil salinization, and water scarcity (WBGU 2008). A temperature rise of 4 °C or more can be expected to have major negative impacts on global agriculture.

Climate change in developing countries will likely result in an increase in drylands and areas under water stress by 2080. According to FAO (2005), 65 developing countries could lose a cereal production potential of some 280 million tonnes, a loss valued at US\$ 56 billion or about 16% of the

agricultural gross domestic product of these countries in 1995. In India alone, 125 million tonnes (or 18%) of cereal production potential could be destroyed. Most vulnerable are countries where the population is strongly dependent on agriculture. Half of the world's undernourished people live in India and China, where 60 percent and 49 percent, respectively of the population is employed in agriculture (CIA 2006). Even minimal price increases could have noticeable impacts on net food-importing developing countries, which will often inhibit development. If environmental factors are causing a growing shortfall in domestic supply, this may increase the dependence of developing countries on food imports and contribute to food insecurity for the most vulnerable groups and countries, overstretching economic capacity and increasing the number of people threatened by famines. The main problems are regional imbalances and insufficient purchasing power of people in poor regions (WBGU 2008). Although Europe and North America may initially feel only minimal effects, their food security could be affected later by structural changes on global agricultural markets or by migration in response to hunger or violence. All factors combined, climate change has the potential to diminish food production in parts of the world, leading to food crises that could amplify or trigger destabilization and violent conflicts (de Soysa et al. 1999).

A move to secure local food production might require a more restrictive climate policy with potentially high negative impacts on incomes. The interaction of future development in soil fertility, water availability, advanced crop designs and land availability is complex and will be even more difficult for regional predictions or scenarios. Although improved crop varieties provide higher yields – often together with an expansion of other inputs such as fertilizers or pesticides – they also become more susceptible to adverse impacts such as varying climatic conditions or diseases. While highly productive intensive agriculture is rather fragile, it can be stabilized through management practices adapting to external changes. As Figure 2 shows, along the causal chain from climate change to food crisis, destabilization and conflict, a variety of policies could be applied.



**Figure 2:** Conflict constellation of climate-induced decline in food production: Key factors and interactions (Source: WBGU 2008)

## Food Insecurity and Resource Conflicts in Africa

Africa's food production is particularly vulnerable to climate change. African economies are highly dependent on the agriculture sector where two-thirds of the population work, mostly in smallholder-based subsistence farming (Spencer 2001). In many parts of the continent, land reserves for agriculture have been largely exhausted (FAO 2002). Soils are being degraded by erosion and salinization, and overuse of freshwater resources is lowering the groundwater table. Although absolute production levels have been increased, they have not kept pace with population growth, failing to achieve the Green Revolution that occurred in other parts of the world. Between 1965 and 1990 the per-capita area of agricultural land fell from 0.5 to 0.3 hectare (IPCC 2001; UNEP 2002b), and per-capita food production has declined for more than 20 years. In sub-Saharan Africa around one-third of the population is malnourished or undernourished (FAO 2005c).

Two-thirds of the African continent is arid or semi-arid, and around 34 per cent of the African population lives in arid regions where desertification and drought are a major risk factor for food production (WBGU 2008). Surface and groundwater are unevenly distributed, precipitation is highly variable. The number of countries suffering from poor water supply or water scarcity is expected to double by 2015, from at least 13 countries in 1990 (EU Commission 2005). The area of rain-fed farming could decline by 11 per cent, with a consequent drop in cereal production (WBGU 2008). Altogether, Africa will likely be particularly hard hit by climate change (FAO, 2005c; Hare, 2006). The main factors are the expansion of arid regions and regions under water stress. Poor water supply

or water scarcity (for drinking water and irrigation) could reduce yields from rain-fed agriculture by up to 50% in some African countries, severely compromising access to food (IPCC 2007). This may well trigger regional food crises, a global increase in food prices, and further undermine the economic performance of weak and unstable states. The predicted loss of agricultural land due to climate change would lead to an additional decline in food production, with potentially serious implications.

One of the syndromes identified by the WBGU (1996) is the Sahel Syndrome where increasing land degradation is leading to shrinking harvests and high population growth rates which contribute to falling land per capita, ultimately reaching a point where even subsistence farming becomes impossible, thus leading to increasing unemployment, dependence on external aid, and migration to the cities in the hope of finding work. Such migration may result in the appearance of slums, insufficient sanitation, infectious diseases and social tension. While this does not necessarily lead to violence, it aggravates existing stresses and makes communities more susceptible to crisis (cf. Homer-Dixon 2006; Alcamo et al. 2008).

Strong population growth, wide-spread food insecurity and a series of drought events have challenged traditional resource sharing mechanisms while fights for scarce land resources have intensified in parts of Africa. While the predictions for climate change vary in different parts of Africa, there are indications that warming could become a significant factor of violent conflicts in Africa (Brown/Crawford 2009, Burke et al. 2009, Schilling et al. 2010). Some clues can be obtained from the analysis of previous cases.

For instance, soil degradation, population growth, and unequal land distribution transformed the environmental crisis in Rwanda into a nationwide crisis, giving radical forces an opportunity to escalate ethnic rivalries into a genocide (Percival and Dixon 1995). A series of drought events affected the Northern African regions since the 1970s and the fight for scarce resources became more intense. UNEP (2007) estimates that the boundary between semi-desert and desert has moved southward by an estimated 50 to 200 km since the 1930s, and will continue to move due to declining precipitation. The predicted loss in agricultural land would lead to a significant drop in food production (estimated 20%). Desertification has pushed population from the north to move southward, contributing to the historic struggle for land between herders and farmers.

For decades, Arab nomads and African villagers alternately skirmished and supported each other as they raised livestock and tended fields under resource-constrained conditions. The delicate balance has been upset by drought, desertification, crop failure and wide-spread food insecurity which forced increased migration of nomadic groups from neighbouring states into more fertile areas. Arabic herders from the north migrated south in the dry season in search of water sources and grazing for their cattle which trampled the fields of African farmers. While this immigration was initially absorbed by the indigenous groups, the increased influx combined with tougher living conditions during the drought led to clashes and tensions between the newcomers and the locals.

The Sudan Post-Conflict Environmental Assessment of the UN Environmental Programme, based on an extensive expert assessment, comes to the conclusion that critical environmental issues, including land degradation, deforestation and the impacts of climate change, threaten the Sudanese people's prospects for long-term peace, food security and sustainable development. Darfur is considered a "tragic example of the social breakdown that can result from ecological collapse" (UNEP 2007). After publication of the report regional experts did not refute the environmental contribution to the conflict but warned of the "danger of oversimplifying Darfur" (Butler 2007). To avoid local conflict over natural resources and support lasting peace, the report suggests investment in environmental management, admitting that environmental factors are intertwined with a range of other social, political and economic issues which have to be addressed.

### **Bioenergy, Land Use and Food-Fuel Conflicts**

Bioenergy is being developed as a possible response to climate change because plants absorb carbon from the atmosphere before they release it during burning. However, throughout the lifecyle bioenergy consumes fossil energy and thus releases additional carbon. Furthermore, bioenergy has various side effects, in particular on food production, and could increase land competition (Scheffran/Summerfield 2009). Due to its low energy density per area, bioenergy requires large land areas, making land a critical resource for bioenergy production. Possible direct land use effects of bioenergy include the local environmental impacts upon air, water and soil quality, exacerbation of local water supply and

the destruction of habitats. Since protection of soil quality is essential, bioenergy crops should not impair soil functions or soil fertility, e.g. through erosion, salinization, compaction or nutrient depletion. When removing agricultural residues for energy recovery, the soil may be depleted of organic substances and mineral nutrients. An adequate proportion of the residues needs to be left in the fields to maintain nutrient cycles and for humus formation.

The cultivation of energy crops competes directly with food and animal feed for land and other production factors in agriculture (such as machinery, fertilizers, seed, feed and fuel). One of the indirect land use issues of bioenergy discussed since 2008 is the displacement of food production, potentially causing rising food commodity prices on the global market and food insecurity for the poor (Fargione et al. 2008, Searchinger et al. 2008, Gallagher 2008). Runge and Senauer (2007) criticized the competition from biofuels for land and food crops that in their view has already contributed to increasing prices of staple foods, such as the sharp rise in the price of white corn and tortillas made from this in Mexico in 2006. Other examples are the possible expansion of soy production in South and Latin America as a consequence of increasing production of corn in the US (and decreasing production of soy) or increasing demand and prices for rape oil seeds for biodiesel production in the EU, leading to expansion of palm oil production in South-East Asia. Some suggest that expansion of sugarcane production in Brazil could lead to displacement of cattle ranching and accelerated deforestation in Amazonia (Barreto 2008). In a study for the International Food Policy Research Institute (IFPRI) von Braun and Pachauri (2006) predicted that an aggressive biofuel scenariowithout technological breakthroughs increasing productivity—could lead to significant price increases for some food crops.

The cultivation of energy crops "implies a close coupling of the markets for energy and food. As a result, food prices will in the future be linked to the dynamics of the energy markets" (WBGU 2009). The overall effect will depend on the type of bioenergy, the natural, agricultural and social conditions and the development of global food markets. For the last decades there have been significant increases in global food production, largely attributed to improved germplasm and increases in land productivity caused by the modernization and machinization of farming. For instance, corn yields increased by more than 50 percent between 1975 and 2008, and is supposed to continue in the future (DOE 2008). To feed an expected world population of 8 billion people, the Food and Agricultural Organization (FAO) estimates that by 2030 some 50 per cent more food will be needed (FAO 2003). Given the limits and constraints on the total area of agricultural land, about 80 per cent of this increase will have to be achieved through more intensive agriculture without compromising the environment (WBGU 2009). Another source of demand for land are the meat-based food consumption patterns of the industrialized countries, which are spreading to emerging economies such as China.

Apparently, food price is strongly connected to the petroleum price, a phenomenon that was confirmed by the sharp price drop in both commodities during the 2008 economic crisis, which occurred despite the continued boom in biofuels. In its 2008 Economic Assessment of Biofuel Support Policies, the OECD suggested that the medium-term impacts of current biofuel policies on agricultural commodity prices are important, but should not be overestimated. Higher food prices are not necessarily a threat to food security because farmers and net exporters of food benefit from higher commodity prices while the burden on consumers is increasing. For people living in poverty and spending the majority of their income on food, high food prices pose a threat to life and livelihood. Most likely affected by rising global market prices is the group of the Low-Income-Food-Deficit Countries, many of which have a significant bioenergy potential. To strengthen agricultural markets in the poorer developing countries, trade barriers to agricultural goods from these countries should be removed, including tariffs and export subsidies in the industrialized countries (WBGU 2009). Altogether, it is unclear whether land-use competition between energy crops and food production will be detrimental to food security. The outcome depends on the strategic choices made in energy policy (WBGU 2008).

A comprehensive review of the indirect impacts of biofuels has been prepared by Gallagher (2008) for the UK Renewable Fuels Agency. The report concludes "that there is a future for a sustainable biofuels industry but that feedstock production must avoid agricultural land that would otherwise be used for food production....The introduction of biofuels should be significantly slowed until adequate controls to address displacement effects are implemented and are demonstrated to be

effective." The report asserts that there is probably sufficient land for food, feed, and biofuels and that biofuels production must target idle and marginal land and use of wastes and residues (Gallagher 2008). To regulate the displacement problem of land, standards and certification systems are still missing, including monitoring processes

The conversion of reserves into land for food or fuel production may run into conflict with the objective of ecosystem preservation. The stability of ecosystems and food security both depend on the environmental space available and the degree of energy flows and materials. The trade-off between ecosystem adaptation and food production becomes important in regions where natural areas and agriculture compete for scarce land. In industrialized countries where the agricultural sector is capital intensive and uses high-yield crops, there is little space for biodiversity and the preservation of natural systems. On the other hand, higher productivity leaves more room to preserve significant areas from intensive agricultural use, thus giving more space to natural ecosystems. Many less developed countries face a shortage of arable land, leaving only little or no area for natural ecosystems. Ecosystems in tropical and subtropical zones tend to be more vulnerable than in temperate zones although agricultural practices often allow for a larger biodiversity and less stress to natural processes than in temperate zones.

The global food crisis and the coupling between agricultural and energy markets have spurred efforts in development cooperation and in the UN system to draw up strategies and action plans for limiting the emerging risks to food security. Possible elements could include (WBGU 2009):

- Conditions for food production in regions at risk must be directly and immediately improved (e.g. through provision of seed for the next harvest).
- Attention must focus on improving conditions for food security and food production in the medium to long term (e.g. through conversion to more productive farming systems).
- Activities must be coordinated and integrated with other policy areas, such as climate change mitigation and biodiversity conservation.
- Food and feed production take precedence over energy crop cultivation.

More efficient production technologies, modified crops, and optimised inputs have continuously reduced the area of land to feed one person by a factor of ten compared to Malthus's time. Despite the fact that still a substantial number of people suffer from hunger, it is estimated that 8-10 billion people can be fed with today's technologies, even under unfavourable climatic conditions (Tilman et al. 2002).

### From Conflict to Cooperation in Climate Policy

Art. 2 of the UNFCCC calls for "stabilization of greenhouse gas concentrations in the atmosphere at a level that would prevent dangerous anthropogenic interference with the climate system. Such a level should be achieved within a time-frame sufficient to allow ecosystems to adapt naturally to climate change, to ensure that food production is not threatened and to enable economic development to proceed in a sustainable manner." These three criteria – ecosystems adaptation, food security, sustainable economic development - help to specify and constrain the time-frame within which the stabilization level should be achieved. The criteria can be used as constraints which must be satisfied during the process of reaching a stabilization level. Specifying these criteria leads to important conditions for implementing the UNFCCC's ultimate goal (for more discussion see Ott et al. 2004, Scheffran 2008).

The potential impacts of climate change provide strong arguments for the developed world to take the lead in implementing the UNFCCC. With the formula of "common but different responsibilities" the UNFCCC assigned different roles for industrialized and developing countries in climate policy. As the largest emitters of greenhouse gases they have a particular responsibility as well as the power to reach an agreement on actually reducing emissions to a level that keeps the risks within limits. The wealthy countries have relevant adaptation capabilities and better means to maintain order and stability.

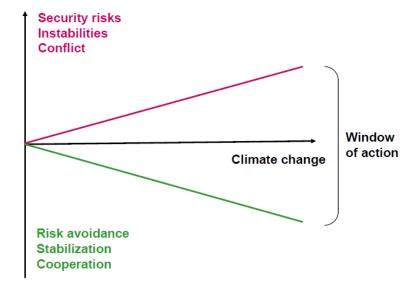
Since the Kyoto Protocol was signed in 1997, differences on the interpretation and implementation of Art. 2 UNFCC and on distribution of different obligations have been emerging at the Conference of the Parties (COP) to the UNFCCC. The different positions were also visible at the UN Security Council debate in April 2007. In the view of many developing countries the

responsibility for global warming rests with the industrialized countries whose per-capita carbon emissions by far exceed those of developing countries. The opposite view had been expressed in the United States which not only had long denied emission reduction obligations but requested that emerging polluters such as India and China shall be part of the reduction game at an early stage. These differences contributed to the failure of the 2009 climate summit in Copenhagen to agree on far reaching emission reductions.

Without resolving these and other looming conflicts, the North-South divide over equity will be hard to overcome. By affecting those who are already weak, the "equity gap" will increase and induce international distributional conflicts over the costs and burdens of climate mitigation and adaptation. Without substantial financial support by the rich countries to stabilize weak countries, these will increasingly become a problem for regional stability and international security. The world is facing a vicious circle: "climate change can only be combated effectively through international cooperation, but with advancing climate change, the basis for constructive multilateralism will diminish." (WGBU 2007) Large-scale climate change is not only a challenge for the countries and regions affected, but also for the world's governance structure which will likely be overstretched without fundamental reforms. Traditional instruments of security policy, such as military buildup and interventions, will not only be ineffective against the problem but will further aggravate it. To find viable solutions to the climate challenge the key players of the international community, in particular the United States, Europe, and China, need to take a leading role and combine their strengths, experiences, and perspectives into negotiating a post-Kyoto framework.

The magnitude of the potential risks of climate change requires determined policies to manage global change within a new well-designed global governance system that combines sustainable environmental policy, development policy and preventive security policy. A global diplomacy is required to contain climate-induced conflicts, develop compensation mechanisms for those affected by climate change, implement global migration policy, and measures to stabilize the world economy (WGBU 2008). The task is tremendous, as global greenhouse gas emissions need to be reduced by half by the mid 21st century to avoid dangerous climate change.

To tackle the challenge and overcome diverging interests it is important to build coalitions among those with common interests to establish a regime for sustainability and climate security. A North-South conflict can be avoided if the winner-looser dichotomy is discredited and mutually beneficial cooperative win-win solutions can be found that take the trade-offs between economic growth and emission targets among industrialized and developing countries into consideration (Ipsen et al. 2001). While climate change can lead to more conflict, it can also induce more cooperative attitudes. Cooperation becomes feasible if participation is in the developing countries' best interest, e.g. because it supports local environmental goals or provides access to low-carbon investments and advanced technology to fulfill both environmental and economic goals. As has been demonstrated in the reports by the IPCC, the Stern Review and others a range of options is available to move from conflict to cooperation. With these a global climate regime is possible to provide an equitable balance of costs and risks that allows sustainable development for those in greatest need.



### References

- Alcamo, J. (ed.) 2008. Quantifying vulnerability to drought from different interdisciplinary perspectives, Special issue, Regional Environmental Change, Vol. 8.
- Baechler, G., 1999. Environmental degradation in the south as a cause of armed conflict. In: Carius, A., Lietzmann, K. (Eds.), Environmental Change and Security: A European Perspective. Springer, Berlin, 107–130.
- Barnett, J., 2000. Destabilising the environment-conflict thesis. Review of International Studies 26 (2), 271–288.
- Barnett, J. 2003. Security and Climate Change. Global Environmental Change 13(1): 7-17.
- Barnett, J., Adger, W.N. 2007. Climate change, human security and violent conflict. Political Geography, 26: 639-655.
- Barreto, P. 2008. Implications of the climate change debate on land tenure in the Brazilian Amazon, Speech text for the Conference on New Challenges for Land Policy and Administration, 14-15 February, The World Bank Washington DC.
- Brock, L. 1997. The environment and security: conceptual and theoretical issues. In: Gleditsch, N. (Ed.), Conflict and the Environment. Kluwer, Dordrecht, 17–34.
- Brauch, H.G. 2009. Securitzing Global Environmental Change. in: Brauch, H.G. et al. (Eds.) Facing Global Environmental Change: Environmental, Human, Energy, Food, Health and Water Security Concepts. Hexagon Series on Human and Environmental Security and Peace, vol. 4, Springer: 65-102.
- Brown, O. 2007. Weather of Mass Destruction? The rise of climate change as the `new' security issue (London: International Institute for Sustainable Development, December); at: <a href="http://www.iisd.org/pdf/2007/com">http://www.iisd.org/pdf/2007/com</a> weather mass destruction.pdf>.
- Brown, O. and A. Crawford 2009. Climate Change and Security in Africa. A Study for the Nordic-African Foreign Ministers Meeting. International Institute for Sustainable Development, Winnipeg/Geneva.
- Brown, N., 1989. Climate, ecology and international security. Survival 31 (6), 519–532.
- Brzoska, M. 2009. "The Securitization of Climate Change and the Power of Conceptions of Security", in: Security and Peace, 27,3: 137-145.
- Buhaug, H., Gleditsch, N.P., Theissen, O. 2008. Implications of Climate Change for Armed Conflict, presented at World Bank workshop on Social Dimensions of Climate Change, Washington DC, 5–6 March 2008.
- Campbell, K.M., J, Gulledge, J.R. McNeill, J. Podesta, P. Ogden, L. Fuerth, R.J. Woolsey, A.T.J. Lennon, J, Smith, R. Weitz, and D. Mix 2007. The Age of Consequences: The Foreign Policy and National Security Implications of Global Climate Change, Washington, DC: Center for Strategic and International Studies, Center for a New American Security, November.
- Carius, A., and Lietzmann, K. (eds.) 1999. Environmental Change and Security: A European Perspective. Springer, Berlin.
- Carius, A., D. Tänzler, A. Maas 2008: Climate Change and Security Challenges for German Development Cooperation. Eschborn: Gesellschaft für technische Zusammenarbeit (gtz).
- Carius, A., D. Tänzler and J. Winterstein 2006. Weltkarte von Umweltkonflikten–Ansätze zur Typologisierung, im Auftrag des Wissenschaftlichen Beirat der Bundesregierung Globale Umweltveränderung (WBGU), Berlin, www.wbgu.de/wbgu\_jg2007\_ex02.pdf.
- CHS 2003 Human Security Now (New York), www.humansecuritychs.org/finalreport/index.html.
- CNA 2007. The CNA Corporation, National Security and the Threat of Climate Change, available at http://SecurityAndClimate.cna.org.
- Collier, P. 2000. Economic Causes of Civil Conflict and Their Implications for Policy. The World Bank, Washington.
- Dabelko, D. and D.D. Dabelko 1995. Environmental Security: Issues of Conflict and Redefinition. Environmental Change and Security Project Report 1. Washington, DC, Woodrow Wilson Center: 3-13.

- Dehue B, Hamelinck C, Reece G, de Lint S, Archer R, Garcia E 2008. Sustainability reporting within the RTFO: framework report, ECOFYS. Commissioned by UK Department for Transport (January 2008)
- De Soysa, I., 2000. The resource curse: are civil wars driven by rapacity or paucity? In: Berdal, M., Malone, D. (eds.), Greed and Grievance: Economic Agendas and Civil Wars. Lynne Rienner, Boulder, 113–136.
- Deudney, D., 1991. Environment and security: muddled thinking. The Bulletin of Atomic Scientists 47 (3), 23–28.
- DOE 2008. New Studies Portray Unbalanced Perspective on Biofuels. DOE Response based on contributions from Office of Biomass Program; Argonne National Lab, National Renewable Energy Lab, Oak Ridge National Lab, Pacific Northwest National Lab; USDA, May 23, 2008. <a href="http://www1.eere.energy.gov/biomass/pdfs/obp\_science\_response\_web.pdf">http://www1.eere.energy.gov/biomass/pdfs/obp\_science\_response\_web.pdf</a>.
- European Commission 2008. Climate Change and International Security, Paper from the High Representative and the EC to the European Council, 14 March 2008, S113/08
- FAO (Food and Agriculture Organisation of the United Nations) 2002. The State of Food and Agriculture 2002. Agriculture and Global Public Goods ten Years After the Earth Summit. FAO, Rome.
- FAO (Food and Agriculture Organisation of the United Nations) 2003a. World Agriculture: Towards 2015/2030. FAO, Rome.
- FAO 2003b. Compendium of Agricultural–Environmental Indicators 1989–91 to 2000. FAO Statistics Analysis Service, Statistics Division, Rome.
- FAO 2008. The State of Food and Agriculture 2008. Biofuels: Prospects, Risks and Opportunities. FAO, Rome.
- Fargione, J., J. K. Hill, D. Tilman, S. Polasky, and P. Hawthorne. 2008. "Land Clearing and the Biofuel Carbon Debt." Science 319: 1235–1238.
- Gallagher, E. 2008. The Gallagher Review of the indirect effects of biofuels production, Renewable Fuels Agency, London.
- Gleditsch, N.P. 1997. Conflict and the environment. Dordrecht ; Boston, Kluwer Academic Publishers.
- Gleditsch, N.P., 1998. Armed conflict and the environment: a critique of the literature. Journal of Peace Research 35 (3), 381–400.
- Hare, B. 2006. Relationship Between Increases in Global Mean Temperature and Impacts on Ecosystems, Food Production, Water and Socio-Economic Systems, in: Schellnhuber et al. 2006, 177-186..
- Homer-Dixon, T., 1991. On the threshold: environmental changes as causes of acute conflict. International Security 16 (2), 76–116.
- Homer-Dixon, T. 1994. Environmental Scarcities and Violent Conflict: Evidence from Cases, International Security, 19(1) Summer, 5-40.
- Homer-Dixon, T. F. 1999. Environment, Scarcity, and Violence. Princeton and Oxford: Princeton University Press.
- Homer-Dixon, T 2006. The Upside of Down. Catastrophe, Creativity, and the Renewal of Civilization. Washington / Covelo / London: Island Press
- IPCC 2007. Climate Change 2007. Climate Change Impacts, Adaptation and Vulnerability, Working Group II, Summary for Policymakers, Intergovernmental Panel on Climate Change, Fourth Assessment Report.
- King, G. and C. J. L. Murray 2001/2002. Rethinking Human Security. Political Science Quaterly, 116(4): 585-610.
- Le Billion, P. 2001. The Political Ecology of War: Natural Resources and Armed Conflicts, Political Geography 20(5): 561-584.
- MA (Millennium Ecosystem Assessment) (Hrsg.) 2005. Millennium Ecosystem Assessment 2005. Ecosystems and Human Well-Being: Synthesis Report. Island Press, Washington, DC.
- Maas, A. and D. Tänzler 2009. Regional security implications of climate change. A synopsis. Adelphi Report 01/09. Berlin, Adelphi Consult.
- Nordås, R., and N.P. Gleditsch 2005. Climate Conflict: Common Sense or Nonsense?, in: Human Security and Climate Change, An International Workshop, Oslo, Norway, 21–23 June, www.cicero.uio.no/humsec/list participants.html

- Nordås, R. and N.P. Gleditsch 2007. Climate change and conflict. In: Political Geography 26: 627-638
- Nordås, R. and N.P. Gleditsch, IPCC and the climate-conflict nexus, Paper presented to the Synthesis, Conference of the Global Environmental Change and Security program, Oslo, 22–24 June 2009.
- OECD-FAO 2005. Agricultural Outlook: 2005–2014. Organisation for Economic Development and Co-operation, Food and Agriculture Organisation, website, www.oecd.org/document/5/0,2340,en 2649 201185 35015941 1 1 1 1,00.html.
- OECD-FAO 2005. Agricultural Outlook: 2006–2015. OECD, FAO, website, http://www.oecd.org/document/16/0,2340,en\_2649\_201185\_37032958\_1\_1\_1\_1\_1,00.html.
- Ott, H.E. 2001. Climate Change: An Important Foreign Policy Issue, International Affairs 77, 2, 295.
- Owen, T. 2004. Human Security Conflict, Critique and Consensus: Colloquium Remarks and a Proposal for a Threshold-Based Definition. Security Dialogue 35(3): 373-387.
- Peluso, N. and M. Watts (eds) 2001. Violent Environments. Ithaca: Cornell University Press.
- Raleigh, C. and H. Urdal 2007. Climate change, environmental degradation and armed conflict. In: Political Geography 26 (2007): 674-694.
- Runge, C. F., and B. Senauer. 2007. "How Biofuels Could Starve the Poor." Foreign Affairs (May/June 86): 41–53.
- Scheffran, J. 2008a. Climate change and security, Bulletin of the Atomic Scientists, May/June, 19-25.
- Scheffran, J. 2009a. The Gathering Storm Is Climate Change a Security Threat?, Security Index, No.2 (87), Spring.
- Scheffran, J., Summerfield, G. 2009. Sustainable Biofuels and Human Security. Swords & Ploughshares, 27 (2).
- Schellnhuber, H.J., W. Cramer, N. Nakicenovic, T. Wigley and G. Yohe (eds.) 2006. Avoiding Dangerous Climate Change, Cambridge University Press.
- Schilling, J., Scheffran, J., Link, P.M. 2010. Climate Change and Land Use Conflicts in Northern Africa, Nova Acta Leopoldina NF, 112 (384), 173-182.
- Searchinger, T., R. Heimlich, R. A. Houghton, F. Dong, A. Elobeid, J. Fabiosa, S. Tokgoz, D. Hayes, and T.-H. Yu. 2008. Use of U.S. Croplands for Biofuels Increases Greenhouse Gases through Emissions from Land Use Change. Science 319: 1238–1240.
- Stern, N., S. Peters, V. Bakhshi, A. Bowen, C. Cameron, S. Catovsky, D. Crane, S. Cruickshank, S. Dietz, N. Edmonson, S.-L. Garbett, L. Hamid, G. Hoffman, D. Ingram, B. Jones, N. Patmore, H. Radcliffe, R. Sathiyarajah, M. Stock, C. Taylor, T. Vernon, H. Wanjie, and D. Zenghelis 2006. Stern Review: The Economics of Climate Change, HM Treasury, London.
- Tänzler, D., A. Carius and A. Maas 2008: Assessing the susceptibility of societies to droughts: a political science perspective. In: Regional Environmental Change, Vol. 8, No. 4 (Dezember 2008), 161-172.
- Tilman, D., R. Socolow, J. A. Foley, J. Hill, J. Larson, L. Lynd, S. Pacala, J. Reilly, T. Searchinger, C. Somerville, and R. Williams. 2009. "Beneficial Biofuels—The Food, Energy, and Environment Trilemma." Science, July 17, 270–271.
- UNDP 1994. New Dimensions of Human Security, Human Development Report 1994, New York: United Nations Development Program.
- UNSC 2007. Security Council Holds First-Ever Debate on Impact of Climate Change on Peace, Security, Hearing over 50 Speakers, UN Security Council, 5663<sup>rd</sup> Meeting, 17 April 2007, http://www.un.org/News/Press/docs/2007/sc9000.doc.htm
- UNGA 2009: Resolution adopted by the General Assembly 63/281. Climate change and its possible security implications. 11 June 2009. A/RES/63/281. New York, United Nations General Assembly.
- von Braun, J., and R. K. Pachauri. 2006. The Promises and Challenges of Biofuels for the Poor in Developing Countries. Annual Report 2005–2006. Washington, D.C.: International Food Policy Research Institute.
- WBGU 2008. World in Transition Climate Change as a Security Risk, Summary for Policymakers, German Advisory Council on Global Change, Berlin: Springer.
- WBGU (German Advisory Council on Global Change). 2009. Future Bioenergy and Sustainable Land Use. London: Earthscan. http://www.wbgu.de/wbgu jg2008 engl.html.

# Deadly Climate Change From Nuclear War: A threat to human existence

Steven Starr, PSR, University of Missouri

### Abstract

A tiny fraction of the operational nuclear arsenals, if detonated within large cities, would generate enough smoke to cause catastrophic disruptions of the global climate and massive destruction of the protective stratospheric ozone layer. Environmental devastation caused by a war fought with many thousands of strategic nuclear weapons would quickly leave the Earth uninhabitable.

### Deadly Climate Change and Massive Ozone Destruction from Nuclear War

Nuclear detonations within urban and industrial areas would ignite immense firestorms which would burn everything imaginable and create millions of tons of thick, black smoke. Much of this smoke would rapidly be lofted above cloud level, into the stratosphere, where it would block warming sunlight from reaching the lower atmosphere and surface of the Earth. Sunlight would then markedly heat the upper atmosphere and cause massive destruction of the <u>protective ozone layer</u>, while darkness below would produce average surface temperatures on Earth characteristic of those experienced during an Ice Age.

The darkness and global cooling predicted to result from nuclear war (along with massive radioactive fallout, pyrotoxins, and ozone depletion) was first described in 1983 as "<u>nuclear winter</u>". These initial studies estimated the smoke from nuclear firestorms would stay in the stratosphere for about a year. However in 2006, researchers using modern computer models found the smoke would form a <u>global stratospheric smoke layer</u> that would last for ten years. <sup>5</sup>

The longevity of such a smoke layer would allow much smaller quantities of smoke than first predicted in the 1980's to have a great impact upon both global climate and atmospheric ozone which blocks ultraviolet (UV) light. Thus scientists predict that even a "regional" nuclear conflict could produce enough smoke to significantly cool average global surface temperatures, reduce precipitation, and vastly increase the amount of dangerous UV light reaching the surface of Earth.

In other words, a nuclear war fought between such nations as India and Pakistan would produce enough smoke to make the <u>blue skies of Earth appear grey</u>. Although the amount of sunlight blocked by this smoke would not produce the profound darkening of the Earth predicted in a nuclear winter (following a nuclear war fought with thousands of strategic nuclear weapons), the

<sup>1</sup> A. Robock, L. Oman, G. L. Stenchikov, O. B. Toon, C. Bardeen, and R. Turco, "Climatic consequences of regional nuclear conflicts", Atmospheric Chemistry and Physics, Vol. 7, 2007, p. 2003-2012.

<sup>2</sup> M. Mills, O. Toon, R. Turco, D. Kinnison, R. Garcia, "Massive global ozone loss predicted following regional nuclear conflict", Proceedings of the National Academy of Sciences (USA), Apr 8,2008, vol. 105(14), pp. 5307-12.
3 O. Toon, A. Robock, and R. Turco, "The Environmental Consequences of Nuclear War", Physics Today, vol. 61, No. 12, 2008, p. 37-42.

<sup>4</sup> R. Turco, O. Toon, T. Ackermann, J. Pollack, and C. Sagan, "Nuclear Winter: Global consequences of multiple nuclear explosions", Science, Vol. 222, No. 4630, December 1983, pp. 1283-1292.

<sup>5</sup> A. Robock, L. Oman, G. Stenchikov, "Nuclear winter revisited with a modern climate model and current nuclear arsenals: Still catastrophic consequences", Journal of Geophysical Research – Atmospheres, Vol. 112, No. D13, 2007. p. 4 of 14.

deadly climate change created by the *regional* conflict would likely have devastating *global* effects upon all human populations through its negative influence upon agriculture.<sup>6</sup>

### Nuclear War Fought with Hiroshima-size (15 kiloton) Low-Yield Nuclear Weapons

In 2006, U.S. researchers used a NASA computer model (Model 1E, also used for the Intergovernmental Panel on Climate Change to predict global warming) to evaluate the effects of a regional nuclear war fought in the sub-tropics. 50 Hiroshima-size nuclear weapons (15 kilotons per weapon) were detonated in the largest cities of each combatant nation (100 total detonations).

The studies predicted the nuclear explosions would kill 20 million people in the war zone, the equivalent to half of all the people who died during World War II. The conflict would also significantly disrupt global climate. Up to 5 million tons of smoke from burning cities would quickly rise above cloud level into the stratosphere, and within 2 weeks would form a global stratospheric smoke layer which would remain in place for about 10 years.<sup>8</sup>

The computer models estimated this smoke layer would block 7–10% of warming sunlight from reaching the surface of the Earth. Average surface temperatures beneath the smoke would become colder than any experienced during the last 1000 years. There would be a corresponding shortening of growing seasons by up to 30 days and significant reductions in average rainfall in many areas, with a 40% decrease of precipitation in the Asian monsoon region.<sup>9</sup>

Such rapid and drastic climate change would have major impacts on global grain reserves, which already are at 50 year lows. <sup>9</sup> Grain exports would likely cease for several years from large exporting nations like Canada. <sup>10</sup> The 700 million people now living on the edge of starvation, along with those populations heavily dependent upon grain imports, would face mass starvation as grain reserves disappeared, prices skyrocketed and hoarding occurred. Global nuclear famine is the predicted result of this scenario. As many as one billion people could die during the years subsequent to the deadly climate change created by this level of nuclear conflict. <sup>11</sup>

### Stratospheric Ozone Destruction and Increased Levels of Harmful Ultraviolet (UV-B) Light

A stratospheric smoke layer would also cause massive destruction of the protective ozone layer. Studies in 2008 predicted smoke from a regional nuclear conflict (as described above) would create ozone losses of 25-45% above mid latitudes, and 50-70% above northern high latitudes persisting for 5 years, with substantial losses continuing for 5 additional years. <sup>12</sup> Severe ozone depletion would allow intense levels of harmful ultraviolet light (UV-B) to reach the surface of the Earth – even with the stratospheric smoke layer in place.

<sup>6</sup> I. Helfand, "An Assessment of the Extent of Projected Global Famine Resulting From Limited, Regional Nuclear War", 2007, International Physicians for the Prevention of Nuclear War, Physicians for Social Responsibility, Leeds, MA.

<sup>&</sup>lt;sup>7</sup> In 2009, India and Pakistan were estimated by the NRDC to have a total of 140 to 160 operational nuclear weapons, and there are 32 other non-nuclear weapon states which have sufficient fissionable nuclear materials to construct weapons, some in a relatively short period of time.

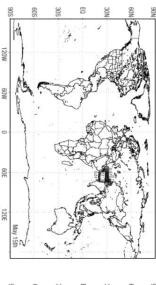
<sup>8</sup> Robock, et al., "Climatic consequences..., op. cit., p. 2003-2012.

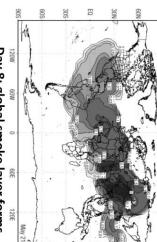
<sup>10</sup> S. Starr, "Catastrophic Climatic Consequences of Nuclear Conflicts", INESAP Bulletin 28, April 2008, Figure 1. 11 I. Helfand., op. cit.

<sup>12</sup> M. Mills, et al, "Massive global ozone loss . . . op. cit.

# **REGIONAL NUCLEAR WAR BETWEEN INDIA AND PAKISTAN**

100 HIROSHIMA-SIZE (15 KILOTON) NUCLEAR WEAPONS DETONATED IN URBAN AREAS







Day 8: global smoke layer forms

Day 2: smoke enters stratosphere

Day 64: 10% of sunlight blocked

above the northerly latitudes, allowing massive amounts of harmful and Pakistan. 5 million tons of smoke rises above cloud level into the UV light to reach marine and terrestrial ecosystems. The sun will burn some regions. Smoke acts to destroy 25–45% of the protective ozone the coldest average surface temperatures on Earth in the last 1000 place for 10 years. The smoke will block 7–10% of sunlight from stratosphere and forms a global smoke layer which will remain in 100 nuclear explosions create massive firestorms in the cities of India human skin in as little as 7 minutes in the northern mid-latitudes. layer above the populated mid-latitudes and 50–70% of the ozone years. Prolonged cold acts to reduce average precipitation by 40% in reaching the surface of the Earth. Loss of warming sunlight creates

conditions. It has been estimated that up to 1 billion people could North America and Eurasia are suddenly halted by Ice Age weather will be at extreme risk of famine and starvation if grain exports from changes in global climate. Those human populations already living at prolonged and severe food shortages will result from such drastic sustain human populations for about 30 to 50 days, it is likely that a decade. Given that world grain reserves are now only adequate to and markedly reduce agricultural production for several years. stratospheric ozone will act to significantly shorten growing seasons starve to death in the years following this regional nuclear conflict. the verge of starvation and dependent upon imported food supplies Conditions would then slowly return to normal over a period of about The decreases in average temperature, precipitation, sunlight and

of the National Academy of Sciences (USA), Apr 8, vol. 105(14), pp. 5307-12; data on famine, I. Helfand, An Assessment of the Extent of Projected Global Famine Resulting From Limited The smoke images were created by Dr. Luke Oman of Rutgers University and are reproduced with his permission. The data on deadly climate change from regional nuclear conflict is taken 2003-2012; the data on ozone depletion is from "Massive global ozone loss predicted following regional nuclear conflict", by Mills M, Toon O, Turco R, Kinnison D, Garcia R (2008). Proceedings from "Climatic consequences of regional nuclear conflicts", by Robock A., Oman L., Stenchikov G., Toon O. B., Bardeen C., and Turco R., Atmospheric Chemistry and Physics, Vol. 7, 2007, p. Regional Nuclear War, 2007, International Physicians for the Prevention of Nuclear War, Physicians for Social Responsibility, Leeds, MA

Global stratospheric ozone levels would fall to near those now seen only over Antarctica during the formation of the "ozone hole". The UV index in the mid-latitudes would increase by 42–108%, which would cause fair skinned people to suffer sunburn in as little as 7 minutes. In the high northerly latitudes, the UV index would increase by 130–290%, shortening the time required for fair skinned people to sunburn from 32–43 minutes to 8–19 minutes. <sup>13</sup>

Massive increases of UV-B light would clearly have negative impacts upon marine and terrestrial ecosystems, yet no research is being done to investigate the consequences of such a scenario. Likewise, no studies using modern climate models have yet been done to assess ozone depletion following larger nuclear conflicts fought with high-yield strategic nuclear weapons.

## Nuclear War Fought with High-Yield Strategic Nuclear Weapons<sup>14</sup>

The <u>high-yield strategic nuclear weapons in the operational arsenals of the U.S. and Russia</u> have a combined explosive power at least 500 times greater than the low-yield weapons detonated in the regional war conflict. A large fraction of these strategic weapons are kept on high-alert status (in 2009, more than 2000 U.S. and Russian strategic warheads were on high-alert). Virtually all their land-based intercontinental ballistic missiles are kept ready to launch within 30 seconds to 3 minutes, apparently operating under the policy of Launch-On-Warning. <sup>16</sup>

In 2008, scientists predicted the detonation of 4400 strategic nuclear weapons in large cities could cause 770 million prompt fatalities and produce up to 180 million tons of thick, black smoke. Ten days after detonation, the smoke would form a dense global stratospheric smoke layer which would block about 70% of warming sunlight from reaching the surface of the Northern Hemisphere and 35% of sunlight from reaching the Southern Hemisphere. 18

The resulting <u>nuclear darkness</u> would cause rapid cooling of more than 20° C (36° F) over large areas of North America and of more than 30° C (54° F) over much of Eurasia (Figure 2). <u>Daily minimum temperatures would fall below freezing in the largest agricultural areas of the Northern Hemisphere for a period of between one to three years. Average global surface temperatures would become colder than those experienced 18,000 years ago at the height of the last Ice Age. <sup>19</sup></u>

The cooling of the Earth's surface would weaken the global hydrological cycle and the Northern Hemisphere summer monsoon circulations would collapse because the temperature differences that drive them would not develop. As a result, <u>average global precipitation is predicted to decrease by 45%.</u><sup>20</sup>

-

<sup>13</sup> Personal correspondence with Dr. Paul Newman of NASA, Nov. 20, 2009.

<sup>14</sup> High-yield weapons are generally 8 to 75 times more powerful than low-yield Hiroshima-size weapons.

<sup>15</sup> S. Starr., "High-Alert Nuclear Weapons: the Forgotten Danger", SGR Newsletter, Autumn, 2008, p. 1.

<sup>16</sup> Launch-On-Warning (LOW) is a launch of nuclear weapons after Early Warning Systems (EWS) identify an incoming nuclear attack, but before one or more nuclear detonations provide unequivocal proof that the perceived attack is in fact a nuclear attack. High-alert nuclear-armed ballistic missiles, EWS and nuclear command and control systems, all working together, provide the U.S. and Russia the capability to implement LOW. The combination of LOW capability with LOW policy has created what is commonly referred to as launch-on-warning status.

<sup>17</sup> O. B. Toon et al, "The Environmental Consequences of Nuclear War", p. 38.

<sup>18</sup> Personal correspondence with Dr. Luke Oman of NASA, Dec. 1, 2008.

<sup>&</sup>lt;sup>19</sup> A. Robock, et al, "Nuclear winter revisited . . . op. cit., p. 6 of 14.

<sup>20</sup> Ibid

The cumulative effects of deadly climate change and ozone destruction would *eliminate* growing seasons for more than a decade. Catastrophic climatic effects lasting for many years would occur in regions far removed from the target areas or the countries involved in the conflict. <sup>21</sup> <u>Under such</u> conditions, it is likely that most humans and large animal populations would die of starvation.<sup>22</sup>

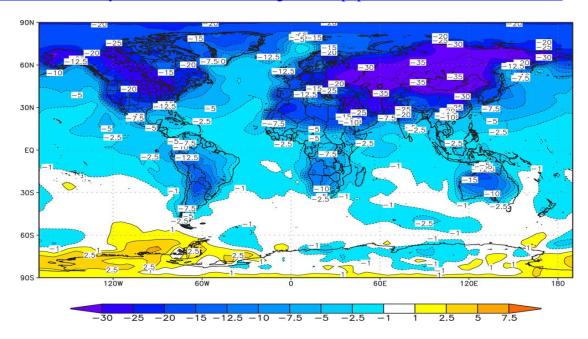


Figure 2: Surface Air Temperature (degree C) changes averaged for June, July, and August in the year after 150 million tons of black smoke forms a global stratospheric smoke laver. <sup>23</sup>

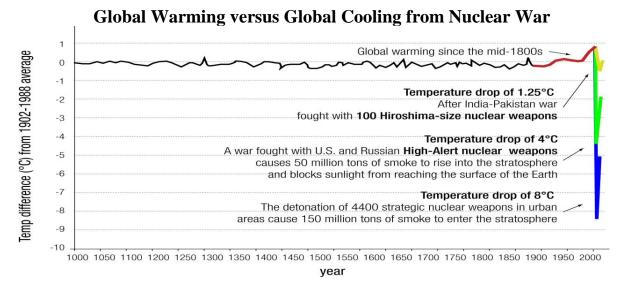


Figure 3: Northern Hemisphere average surface air temperatures during the last 1000 years contrasted with forecast temperature drops from a range of nuclear conflicts.<sup>24</sup>

on Toon, et al, "The Environmental Consequences of Nuclear Wa", op. cit. p. 37. Robock et al., "Nuclear winter revisited..., op. cit., Figure 4.

<sup>&</sup>lt;sup>21</sup> Ibid, p. 6 of 14.

### **Conclusions**

The scientific studies summarized in this paper make it clear that the environmental consequences of a "regional" nuclear conflict could kill hundreds of millions of people far from the war zone. Deadly climate change caused by a war fought with the strategic nuclear arsenals of the U.S. and Russia would threaten the continued survival of the human species.

Yet neither the U.S., nor Russia, nor any other nuclear weapons state has ever officially evaluated what effects a war fought with their nuclear arsenals would have upon the Earth's climate and ecosystems. <sup>25</sup> Surely it is time for such evaluations to be openly conducted and made subject to public discussion. Nations with nuclear weapons should be required to create Environmental Impact Statements on the likely results of the detonation of their arsenals in conflict.

Deadly climate change from nuclear war must become a primary topic in the debate about the need for "a world without nuclear weapons". This discussion must include the dangers posed by the nuclear arsenals of *all* nations, including those in the U.S. and Russia. A failure to recognize and describe the omnicidal potential of strategic nuclear arsenals will prevent the abolition discussion from developing the sense of urgency needed to bring about fundamental change in the nuclear status quo.

The nuclear weapons which are kept ready for virtually instant use constitute a well-maintained self-destruct mechanism for the human race. What political or national goals can possibly justify the existence of such a threat? There can be no "victory" in universal suicide.

Therefore, the U.S. and Russia must recognize the senselessness of continued preparations for a nuclear war, or a "successful" nuclear first-strike, which would make the whole world – including their own country – uninhabitable. It is imperative that they renounce the first use of nuclear weapons, stand-down their high-alert nuclear forces (which make accidental nuclear war possible through launch-on-warning postures), <sup>26</sup> and dismantle the tens of thousands of nuclear weapons in their active and reserve arsenals. <sup>27</sup>

Nuclear weapons cannot ultimately provide "national security" when a single failure of nuclear deterrence can end human history. Unless deterrence works perfectly forever, nuclear arsenals will eventually be used in conflict. We must abolish these arsenals – before they abolish us.

<sup>&</sup>lt;sup>24</sup> S. Starr, "Catastrophic Climatic Consequences of Nuclear Conflicts", Updated 2009 version (from INESAP Bulletin 28, April 2008), Fig. 4, http://www.nucleardarkness.org/warconsequences/catastrophicclimaticconsequences/

<sup>&</sup>lt;sup>25</sup> There are also other important considerations which must be made when estimating the environmental and ecological impacts of nuclear war. These include the release of enormous amounts of radioactive fallout, pyrotoxins and toxic industrial chemicals into the ecosystems.

<sup>&</sup>lt;sup>26</sup> A. Phillips, S. Starr, "Change Launch on Warning Policy", Moscow Institute of Physics and Technology Center for Arms Control, Energy and Environmental Studies, 2006; www.armscontrol.ru/pubs/en/change-low.pdf

<sup>&</sup>lt;sup>27</sup> According to the Bulletin of the Atomic Scientists, Russia has about 13,000 nuclear weapons and the U.S. has about 9,400 nuclear weapons, see R. Norris, H. Kristensen, "Nuclear Notebook: Worldwide deployments of nuclear weapons, 2009", Bulletin of the Atomic Scientists, Nov/Dec 2009, DOI: 10.2968/065006010, http://thebulletin.metapress.com/content/xm38g50653435657/fulltext.pdf

About the Author: Steven Starr is a Senior Scientist with Physicians for Social Responsibility, and Director of the Clinical Laboratory Science Program at the University of Missouri. He has been published in the Bulletin of the Atomic Scientists and by the Center for Arms Control of the Moscow Institute of Physics and Technology. For further detailed information on the environmental consequences of nuclear war, please visit his website at <a href="https://www.nucleardarkness.org">www.nucleardarkness.org</a>